



Prescription Medication and Illicit Drug Testing in the Outpatient Setting

POLICY DESCRIPTION | RELATED POLICIES | INDICATIONS AND/OR LIMITATIONS OF COVERAGE | REIMBURSEMENT | TABLE OF TERMINOLOGY | SCIENTIFIC BACKGROUND | GUIDELINES AND RECOMMENDATIONS | APPLICABLE STATE AND FEDERAL REGULATIONS | EVIDENCE-BASED SCIENTIFIC REFERENCES |

I. Policy Description

Abuse of both prescription and illicit drugs is extremely common. Drugs of abuse (DOA) may be defined as "a drug, chemical, or plant product that is known to be misused for recreational purposes," which can include drugs such as pain relievers that have legitimate prescriptions. Drug tests may be performed for a variety of reasons, such as compliance with treatment program or medical regimen. Numerous biological substances, such as blood, hair, or saliva may be tested, but urine is the most commonly tested biological substance in drug tests (Hoffman, 2021).

This policy addresses clinical toxicology in the outpatient setting and does not address forensic testing or therapeutic drug monitoring (TDM). Forensic drug testing is used for legal proceedings and requires secondary confirmatory testing (Jones, 2016). TDM "involves sampling of plasma or serum drug levels to determine optimal drug dosing" (Eaton & Lyman, 2019).

II. Related Policies

Policy Number	Policy Title		
	Not applicable		

III. Indications and/or Limitations of Coverage

Note: This topic was previously addressed within BCBST Administrative Services Policy titled: Urine / Serum Drug Testing for Outpatient Treatment

Application of coverage criteria is dependent upon an individual's benefit coverage at the time of the request. Specifications pertaining to Medicare and Medicaid can be found in Section VIII of this policy document.

This policy concerns only coverage criteria and does not describe or define the legal responsibility of providers. Providers should refer to state and federal laws for such guidance.

This policy does not address the use of drug testing in the following circumstances:

A. State, federally regulated, and legally mandated drug testing (i.e., court-ordered drug screening, forensic examinations).





- B. Non-forensic testing for commercial driver's licensing or any other job-related testing (i.e., as a prerequisite for employment or as a means for continuation of employment).
- *C.* As a component of routine physical/medical examination.
- D. As a component of care rendered in an urgent/emergency situation.
- E. As a routine component of a behavioral health assessment.

PRESUMPTIVE DRUG SCREENING USING URINE SAMPLES

- 1) Presumptive drug screening using urine samples (qualitative, semi-quantitative or quantitative) **MEETS COVERAGE CRITERIA** in ANY of the following situations:
 - a) To assess a patient under treatment for chronic, non-cancer pain when clinical evaluation of the patient (history/signs/symptoms) suggests the use of non-prescribed medications or illegal substances:
 - i) Prior to initiating chronic opioid pain therapy in chronic non-cancer pain to determine if the patient has been exposed to controlled substances or potentially confounding illicit drugs.
 - ii) To verify a patient's compliance with treatment or identify undisclosed drug abuse as part of routine monitoring for individuals who are receiving treatment for non-cancer chronic pain with prescription opioid pain medication. The random testing interval and drugs selected for testing should be based on the individual's history, condition, and treatment, as documented in the medical record.
 - (a) Monitoring of low risk (as defined by a risk assessment tool) individuals on chronic opioid therapy, up to two (2) times per year after initiation of therapy.
 - (b) Monitoring of moderate risk (as defined by a risk assessment tool) individuals on chronic opioid therapy, up to four (4) times per year after initiation of therapy.
 - (c) Monitoring of high risk (as defined by a risk assessment tool) individuals on chronic opioid therapy, up to five (5) times per year after initiation of therapy.
 - (d) For individuals with aberrant behavior (lost prescriptions, multiple requests for early refills, and opioids from multiple providers, unauthorized dose escalation, apparent intoxication, etc.) testing at the time of visit meets coverage criteria.
 - b) In pregnant individuals at high-risk for substance abuse in whom suspicion of drug use exists based on the answers to substance abuse screening questions or as indicated by information from the PDMP, as documented in the medical record.
 - c) In newborns when there is a history of maternal substance abuse or agitated/altered mental status in the mother
 - d) In candidates for organ transplant who have a history of substance abuse to demonstrate abstinence prior to transplant
 - e) In individuals with a suspicion of or a diagnosis of mental illness, including, but not limited to, the following:



Reimbursement Policy

- i) Anxiety disorders
- ii) Schizophrenia
- iii) Major depressive disorder
- iv) Mood disorders
- v) Suicidal ideations
- vi) Substance abuse disorder
- f) In individuals with attention-deficit hyperactivity and disruptive behavior disorders
- g) In cancer patients on opioid pain medication
- h) In individuals with epilepsy
- i) For the management and compliance monitoring of a member under treatment for substance abuse or dependence at the following frequency after baseline at initial evaluation and must be documented in the patient's medical record:
 - i) For patients with 0 to 90 consecutive days of abstinence, random qualitative drug testing at a frequency of 1 to 2 per week meets coverage criteria.
 - ii) For patients with > 90 consecutive days of abstinence, random qualitative drug testing at a frequency of 1 to 3 per month meets coverage criteria.
- j) In individuals where substance abuse is in the differential diagnosis of the presenting conditions EXCEPT as part of a general encounter without abnormal findings

DEFINITIVE DRUG TESTING

- 2) Confirmatory/definitive qualitative or quantitative drug testing MEETS COVERAGE CRITERIA, up to seven drug classes, when laboratory-based definitive drug testing is specifically requested, the rationale is documented by the patient's treating physician, and ANY of the following conditions are met:
 - a) The result of the presumptive drug screen is different than that suggested by the patient's medical history, their clinical presentation, or patient's own statement. For example:
 - i) The test was negative for prescribed medications; or
 - ii) Positive for a prescription drug with abuse potential which was not prescribed; or
 - iii) Positive for an illegal drug
 - b) For diagnosing and monitoring individuals with substance use disorder or dependence, when accurate and reliable results are necessary for treatment decisions:
 - i) Patients with 0 to 30 consecutive days of abstinence, random definitive drug testing at a frequency of not to exceed 1 per week.





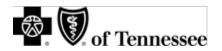
- ii) Patients with 31 to 90 consecutive days of abstinence, random definitive drug testing at a frequency of 1 to 3 per month. More than 3 definitive drug tests in one month does not meet coverage criteria.
- iii) Patients with > 90 consecutive days of abstinence, definitive drug testing at a frequency of 1 to 3 every three months. More than 3 definitive drug tests in a 3-month period does not meet coverage criteria.
- c) For monitoring of individuals on opioid therapy, to ensure adherence to the therapeutic plan, for treatment planning, and for detection of other, non-prescribed opioids.
- A presumptive test does not exist or does not adequately detect the specific drug or metabolite to be tested (for example, specific drugs within the amphetamine, barbiturate, benzodiazepine, tricyclic antidepressants, and opiate/opioid drug classes as well as synthetic/analog or "designer" drugs)
- e) To definitively identify specific drugs in a large family of drugs
- f) To identify drugs when a definitive concentration of a drug is needed to guide management
- 3) Confirmatory/definitive qualitative or quantitative drug testing DOES NOT MEET COVERAGE CRITERIA when laboratory-based definitive drug testing is requested without any prior presumptive screening test results indicating the clinical utility to confirm those results.
- 4) Confirmatory/definitive qualitative or quantitative drug testing DOES NOT MEET COVERAGE CRITERIA when laboratory-based definitive drug testing is requested for larger than seven drug classes panels because evidence-based peer-reviewed literature and clinical rationale is lacking for this type of testing in the outpatient setting.
- 5) Confirmatory/definitive qualitative or quantitative or presumptive (qualitative, semi-quantitative or quantitative) drug testing using proprietary tests such as RiskViewRx Plus DOES NOT MEET COVERAGE CRITERIA because those tests have predetermined drug panels that are not based on the patient's unique medical history, presumptive screening results or current clinical presentation.

SPECIFIC VALIDITY TESTING

6) Specific validity testing, including, but not limited to the following tests, such as urine specific gravity, urine creatinine, pH, urine oxidant level, and genetic identity testing, including the use of NextGen Precision[™] Testing, **DOES NOT MEET COVERAGE CRITERIA**.

Documentation Requirements

The patient's medical record must contain documentation that fully supports the medical necessity for drug testing. This documentation includes, but is not limited to, relevant medical history, physical examination, and results of pertinent diagnostic tests or procedures.



Reimbursement Policy

IV. Reimbursement

- 1. The following IS reimbursed (see complete Coverage Criteria in Letters A and B, Section III above) for:
 - a. Presumptive drug screening based upon appropriate clinical criteria (qualitative, semiquantitative or quantitative);
 - b. Definitive drug testing (qualitative or quantitative) for up to seven drug classes when the presumptive drug screening meets one of the following criteria:
 - i. The test was negative for prescribed medications, or
 - ii. Positive for a prescription drug with abuse potential which was not prescribed, or
 - iii. Positive for an illegal drug, or
 - iv. A presumptive test does not exist or does not adequately detect the specific drug or metabolite to be tested
 - c. Blood specimens in patients with anuric Chronic Renal Failure.
- 1. The following **IS NOT REIMBURSED**:
 - a. Any AMA definitive drug class codes
 - b. Same-day testing of the same drug or metabolites from two different samples (e.g. both a blood and a urine specimen) by either presumptive or definitive analyses
 - c. Blanket orders or routine standing orders for all patients in the physician's practice
- 2. Only urine or oral fluid specimens will be covered except blood specimen will be covered for patients with anuric Chronic Renal Failure.
- 3. Confirmatory/definitive testing should be supported by documentation of rationale in the patient's medical record.
- 4. More than one presumptive test result per patient per date of service regardless of the number of billing providers **IS NOT REIMBURSED**:
 - a. It is not reasonable or necessary for a provider to perform qualitative point-of-care testing and also order presumptive testing from a reference laboratory on the same specimen.
 - b. It is not reasonable or necessary for a provider to perform presumptive immunoassay testing and also order presumptive immunoassay testing from a reference laboratory with or without reflex testing on the same specimen.

V. Table of Terminology

Term	Definition
6-AM	6-Acetylmorphine





6-MAM	6-Monoacetylmorphine
AACAP	American Academy of Child and Adolescent Psychiatry
AACC	American Association for Clinical Chemistry
AAFP	American Academy of Family Physicians
AAN	American Academy of Neurology
AAPM	American Academy of Pain Medicine
AATOD	American Association for The Treatment of Opioid Dependence Inc.
ACOEM	American College of Occupational and Environmental Medicine
ACOG	American College of Obstetricians and Gynecologists
ADAC	Anxiety Disorders Association of Canada
ADHD	Attention-deficit/hyperactivity disorder
AMA	American Medical Association
AMDG	Agency Medical Directors' Group
APA	American Psychiatric Association
ASAM	American Society of Addiction Medicine
ASIPP	American Society of Interventional Pain Physicians
AUDIT-C	Alcohol use disorders identification test-consumption
BD	Bipolar disorder
CDC	Centers for Disease Control and Prevention
CLIA '88	Clinical Laboratory Improvement Amendments Of 1988
CMS	Centers For Medicare and Medicaid
СОТ	Chronic opioid treatment
CPS	Canadian Paediatric Society
CYP2D6	Cytochrome P450 2D6
DNA	Deoxyribonucleic acid
DOA	Drugs of abuse
DOD	Department Of Defense
DVA	Department of Veterans Affairs
EDDP	2-ethylidene-1,5-dimethyl-3,3-diphenylpyrrolidine
EIAs	Enzyme immunoassays
EMIT	Enzyme multiplied immunoassay technology
FDA	Food and Drug Administration
FSMB	Federation Of State Medical Boards
GABA	Gamma aminobutyric acid
GAD	Generalized anxiety disorder
GC	Gas chromatography
GHB	Gamma-hydroxybutyrate
HHS	Department Of Health and Human Services
HIV	Human immunodeficiency virus
JA	Joint arthroplasty
LC	Liquid chromatography
LCD	Local coverage determinations





LDTs	Laboratory-developed tests
LSD	Lysergic acid diethylamide
MDMA	3,4-methylenedioxymethamphetamine
MS	Mass spectrometry
MTF	Monitoring the future
NACB	National Academy of Clinical Biochemistry
NICE	National Institute for Health and Care Excellence
NIDA	National Institute of Drug Abuse
NMDA	N-methyl-d-aspartic acid
NOUGG	National Opioid Use Guideline Group
NSDUH	National Survey on Drug Use and Health
OASAS	Office of Addiction Services and Supports
OTPs	Opioid treatment programs
OUD	Opioid use disorder
РСР	Phencyclidine
PDMP	Prescription drug monitoring program
POC	Point-of-care
SAD	Social anxiety disorder
SAMHSA	Substance Abuse and Mental Health Services Administration
SASQ	Single item alcohol screening questionnaire
SOAPP	Screener and opioid assessment for patients with pain
SOGC	Society Of Obstetricians and Gynaecologists of Canada
SUD	Substance use disorder
TCAs	Tricyclic antidepressants
TDM	Therapeutic drug monitoring
THC	Tetrahydrocannabinol
TLC	Thin layer chromatography
UDM	Urine drug monitoring
UDS	Urine drug screening
UDT	Urine drug testing
UMHS	University of Michigan Health System
VA/DOD	Department Of Veterans Affairs/Department of Defense
WFSBP	World Federation of Societies of Biological Psychiatry
WHO	World Health Organization

VI. Scientific Background

According to the National Center for Drug Abuse Statistics, as many as 31.9 million Americans 12 or older used an illicit drug in the last 30 days, which corresponds to 11.7% of Americans overall and 39% for young adults from 18 to 25. 10.1 million misused opioids in the previous year, with 9.7 million misusing prescription pain relievers. Approximately 9.5 million adults had a concurrent mental illness and substance abuse disorder in the previous year (National Center for Drug Abuse Statistics, 2022). A drug of abuse (DOA) may be defined as "a drug, chemical, or plant product that is known to be misused for



Policy

recreational purposes," which can include drugs, such as pain relievers, that have legitimate prescriptions. Drug testing may be performed for several reasons. For example, patients in areas including pain management, substance abuse treatment, and psychiatric treatment have a higher propensity for substance abuse and must be monitored as such (Hoffman, 2021).

DOA screening varies in composition between countries. In the U.S., typical DOA screening tests encompass amphetamine, cocaine, marijuana/tetrahydrocannabinol (THC), opioids, and phencyclidine (PCP) as included in the United States' Drug-Free Workplace Act of 1988; these DOA are often referred as the SAMHSA 5, named after the Substance Abuse and Mental Health Services Administration (Hoffman, 2021; Phan et al., 2012). Although the drug trends have changed dramatically since 1988, these five have remained on the basic drug screen used across the U.S. The U.S. Department of Defense (DOD) removed PCP from its routine screening but added benzodiazepines, amphetamine derivatives, common barbiturates, synthetic and semisynthetic opioids, lysergic acid diethylamide (LSD), and synthetic cannabinoids. Other countries or regions, such as Australia and the European Union, also include testing for benzodiazepines and wider range of opioids (Hoffman, 2021). The American Society of Addiction Medicine (ASAM) recommends drug-testing panels based on "the patient's drug of choice, prescribed medications, and drugs commonly used in the patient's geographic location and peer group" rather than relying on the SAMHSA 5 (ASAM, 2017).

The testing performed could be qualitative, semi-quantitative or quantitative, presumptive, or definitive. Qualitative refers to testing for the presence of a given analyte, semi-quantitative reports if the analyte is present above or below a certain threshold, and quantitative reports the exact amount of an analyte. Presumptive drug testing is used to identify use or non-use of a drug or a drug class, but this type of testing cannot distinguish between structural isomers. Definitive drug testing usually refers to a more definitive methodology, such as mass spectrometry or chromatography, because these methods can identify use or non-use of a specific drug and/or its associated metabolites. Both types of drug testing is usually determined by the providers; testing may be random or scheduled depending on the provider's objectives (Becker & Starrels, 2018, 2020).

Urine drug tests are the most common method of drug testing for several reasons. Unlike blood or saliva, the window of detection of most drugs is longer in urine; moreover, urine tests are inexpensive, noninvasive, and convenient to use while still maintaining acceptable statistical validity. Salivary testing can provide a higher rate of false-negative results, especially for individuals who smoke. Urine may provide more objective assessment of drug levels compared to purely clinician evaluation or a patient self-report (Becker & Starrels, 2020). A disadvantage of urine testing is "a high risk of adulteration of the sample by the patient to avoid detection of non-compliance with the therapeutic regimen" (AACC, 2017). The table below, adapted from Hoffman (2021), summarizes urine drug testing assays for several drugs.

Drug	Time frame for	Substance	Potential False-Positives (Varies by
	testing	detected	Assay)





Amphetamine	1-2 days (acute exposure)2-4 days (chronic exposure)	Amphetamine	Poor specificity due to structural similarities to many drugs, herbal supplements, and medications, including many nasal decongestants.
Benzodiazepines (Note: No single assay is known to detect all benzodiazepines.)	1-5 days for most benzodiazepines2-30 days for diazepam	Oxazepam (most common) Various metabolites	Oxaprozin
Cocaine	2 days (acute exposure) 7 days (chronic exposure)	Benzoylecgonine	Coca tea, coca leaves
GHB	< 24 hours	GHB	"Endogenous neurotransmitter naturally present in minute quantities"
Ketamine	1-3 days	Ketamine, norketamine	
LSD	1-3 days	2-oxo-3-hydroxy- LSD	
Marijuana (Note: Synthetic cannabinoids are not usually detected by routine urine assays.)	1-3 days (acute exposure)>1 month (chronic exposure)	11-nor-9- carboxy-Δ ⁹ -THC	Hemp-containing foods or hemp products (e.g. hemp soap) in rare cases
Opioids (Synthetic opioids are not detected by routine opioid screening, though specific assays such as	1-3 days	Morphine and all natural opioids (e.g. codeine)	Poppy seeds (Note: The threshold for urine detection has been substantially raised to decrease the likelihood of poppy seed false-positives.)



Reimbursement Policy

buprenorphine are available.)			
Methadone	1-5 days	Methadone EDDP	Doxylamine
РСР	4-7 days	РСР	Dextromethorphan, diphenhydramine, doxylamine, ketamine, tramadol, venlafaxine

Presumptive urine drug testing (UDT) typically uses an immunoassay where antibodies detect the drug or drug metabolite. This testing can be either qualitative, showing only a positive or negative finding, or semi-quantitative. Immunoassays offer fast turnaround times but can also give false-positive or false-negative results. Federal Workplace Drug Testing Programs usually use higher cutoff values to avoid false-positive results, but this can increase the likelihood of false-negatives (AACC, 2017). One study reports a false-negative rate of 28% for detecting benzodiazepines (Manchikanti et al., 2010). Another approach is to utilize orthogonal testing where an initial immunoassay is followed by a spectroscopic assay. This can be used for monitoring compliance in pain management therapy (AACC, 2017). Regardless, proper interpretation of results is imperative. Inadequate physician knowledge of interpretation can limit the efficient use of UDT (Pesce et al., 2012); in fact, a single study found that 25 of 88 (28%) of UDT results were susceptible to provider interpretation error when compared to the laboratory toxicologist's interpretation (Chua et al., 2020).

Presumptive point-of-care (POC) testing is also available. POC tests use either a urine or saliva sample to screen for drugs in an immunoassay. Like laboratory-based immunoassays, POC testing has lower sensitivity and specificity than definitive drug tests; however, they can provide immediate results to the physician where a negative result typically rules out DOA and a positive result requires confirmatory testing (AACC, 2017). False-positive and false-negative results are even more problematic in POC testing than laboratory-based immunoassays. The clinician must be cognizant of medications—both prescribed and over-the-counter—that can trigger false-positive; for example, over-the-counter nasal inhalers can contain active ingredients that give a potential false-positive for methamphetamine. Moreover, POC testing may not be capable of detecting medications that are metabolites of parent medications (Pesce et al., 2012).

Definitive drug testing typically uses chromatographic and spectroscopic methodologies, including gas chromatography (GC) or liquid chromatography (LC) and tandem mass spectrometry (MS). According to the American Association for Clinical Chemistry (AACC), MS-based assays are traditionally considered the gold standard even though they are both more labor- and time-intensive. Whereas immunoassay-based assays usually only detect a class of compounds, MS-based assays can detect specific drugs in urine samples (AACC, 2017).

Opioids



Reimbursement Policy

Opioids are the standard of care for moderate to severe pain, and primarily work by stimulating the μ , δ , or κ opioid receptors in the central nervous system and throughout the body (Owusu Obeng et al., 2017). The stimulation of these receptors typically causes blocking of pain neurotransmitters such as glutamate and blocks the release of GABA, thereby producing extra dopamine. This extra dopamine also creates a pleasurable effect and possible euphoria (Trescot et al., 2008).

However, due to their mechanism of action, opioids and other pain relievers can cause addiction and are widely abused. According to the CDC, over 142 million prescriptions for opioids were written in 2020 (CDC, 2022b). Although the overall trend in annual opioid prescribing rates have been falling from the peak in 2012 of 81.3 prescriptions per 100 persons to 43.3 per 100 in the most recently reported year (2020)(CDC, 2022b), opioid abuse is still extremely widespread and considered an "epidemic" in the United States. According to the CDC, in 2019, a 4% increase in the number of age-adjusted rate of drug overdose deaths occurred, and 70.6% of all drug overdose deaths involved the use of opioids (CDC, 2022a). In 2019, a total of 70,630 drug overdose deaths occurred in the United States (CDC, 2022a). The CDC monitors the number of deaths and nonfatal overdoses of opioids in four categories (CDC, 2017):

- Natural/semi-synthetic opioids, such as morphine and oxycodone, respectively
- Methadone
- Synthetic opioids other than methadone
- Heroin

Immunoassay-based screening tests for opioids typically detect morphine, a common metabolite in natural opioids and heroin; however, synthetic opioids, such as fentanyl, methadone, and tramadol, and semisynthetic opioids, including hydrocodone and oxycodone, are not detected using routine opioid screening. These drugs are detected using a specific screening assay. Previously, poppy seed consumption triggered false-positive results, so the U.S. Substance Abuse Mental Health Services Administration (SAMHSA) raised the urine threshold for morphine from 300 ng/mL to 2000 ng/mL. Additionally, heroin can be distinguished from poppy seed exposure by testing for 6-monoacetylmorphine (6-MAM) (Hoffman, 2021). 6-MAM has a short half-life before it metabolizes to morphine; the absence of 6-MAM does not rule heroin use (Pesce et al., 2018).

Non-Opioid Medications Used in Chronic Pain Management

Other non-opioid medications can be used in chronic pain management, including antidepressants, anticonvulsants, neuroleptics, antispasmodics, and muscle relaxants. Tricyclic antidepressants (TCAs), such as nortriptyline, are used in pain management even though the analgesic mechanism is unknown. At times, TCAs may be used as adjuncts to opioid therapy to potentiate the analgesic effect of the opioid for individuals suffering from severe pain and/or diabetic neuropathy. Certain newer anticonvulsants, such as pregabalin and gabapentin, can be used as first-line agents in chronic pain treatment due to favorable side effect profiles. Neuroleptics can be used, especially for patients with psychotic symptomology, but these drugs can have undesirable long-term side effects, including akathisia and tardive dyskinesia. Pain due to muscle spasms in certain individuals may be relieved using muscle relaxants and antispasmodics, including baclofen. These non-opioid medications may be monitored for



compliance similarly to their opioid counterparts in patients. The table below lists examples of common non-opioid medications that may be used for pain management (AACC, 2017).

Antidepressants	Anticonvulsants	Neuroleptics	Antispasmodics & Muscle Relaxants
Doxepin	Phenytoin	Fluphenazine	Baclofen
Amitriptyline	Gabapentin	Haloperidol	Cyclobenzaprine
Imipramine	Pregabalin	Chlorpromazine	Carisoprodol
Nortriptyline	Carbamazepine	Perphenazine	
Desipramine	Oxcarbazepine		
Venlafaxine	Clonazepam		
Duloxetine			

Benzodiazepines and Barbiturates

Due to their anxiolytic and hypnotic properties, tranquilizers, such as benzodiazepines—including Xanax, Valium, and Restoril—have an especially high rate of abuse as they are frequently prescribed for common disorders, such as anxiety and insomnia. Benzodiazepine intoxication has similar features to alcohol intoxication; severe overdose leads to respiratory depression and eventual anoxic brain damage or death (Weaver, 2015). Benzodiazepines consist of approximately 90% of tranquilizer abuse (Becker & Starrels, 2020) and consisted of approximately 30% of deaths from a pharmaceutical agent in 2010 (Jones et al., 2013). Benzodiazepines are not typically included in the standard urine screening for DOA, but the most common test for benzodiazepines identifies metabolites of 1,4-benzodiazepines like oxazepam. Benzodiazepines that do not metabolize in this manner (such as Xanax) may not be detected. Furthermore, a positive test only indicates a recent exposure to the drug indicated (Greller & Gupta, 2020). The HIV treatment efavirenz gives a false-positive result in benzodiazepine screening; in fact, one study reported that 98% of urine samples of individuals on efavirenz gave a false-positive as compared to only 2% of the control group (Blank et al., 2009). Testing for benzodiazepines is particularly important if opioids or alcohol are involved; 28% of all prescription opioid overdoses in 2015 involved benzodiazepines (Kandel et al., 2017). And, false negative results are often seen in a pain management population in patients prescribed lorazepam and clonazepam because benzodiazepine immunoassays are inadequately sensitive (Jannetto et al., 2017).

Although barbiturates, another class of sedatives, are not prescribed as much as in the past, they are still an abusable drug and have use as an anesthetic and anticonvulsant. Barbiturates are also frequently prescribed for headaches, which can lead to physical withdrawal in the form of recurrent headaches (Weaver, 2015). Similar to benzodiazepines, barbiturates can produce a hypnotic and relaxing effect, but euphoria may be a side effect depending on dose (Eskridge & Guthrie, 1997). Its harmful side effects





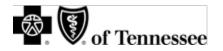
are similar to those of benzodiazepine poisoning (e.g. respiratory depression, slowed mental state) (Greller & Gupta, 2020). The barbiturate immunoassay typically detects secobarbital; the most frequently prescribed barbiturates of phenobarbital, primidone, and butalbital are detected well by barbiturate immunoassays (Algren & Christian, 2015). POC tests, such as the Instant-View® Barbiturate Urine Test, can be used for initial screening but should have confirmatory testing for positive results. According to its package insert, besides phenobarbital, "this test is designed to detect unchanged secobarbital in the urine; however, as with some other analytical methods such as EMIT and RIA, this assay can also detect other commonly encountered barbiturates, depending on the concentration of drug present in the sample. With standard single dose of secobarbital, pentobarbital, or amobarbital, positive results may be identified from 30 hours to 76 hours (ALFA, 2019)." A positive response rate of detection is reported with minimal concentrations of 200 – 300 ng/mL, depending on the barbiturate. The Wondfo Barbiturates Urine Test is another FDA approved POC test which provides results in five minutes. This test can identify 16 drugs including barbiturates and benzodiazepines with a single testing strip (Wondfo, 2020).

Amphetamines

Stimulants, including amphetamines and drugs prescribed for attention-deficit/hyperactivity disorder (ADHD), can be abused due to their euphoric side effects (Moeller et al., 2017). Although there are many different kinds of stimulants, their primary mechanism of action is blocking the dopamine receptor or stimulating release of dopamine (Kampman, 2018). Amphetamine side effects include tachycardia, high blood pressure, and agitation; severe overdose may lead to seizures, hallucinations, or paranoia (Becker & Starrels, 2020). UDTs for amphetamines, such as the DRI® Amphetamines Assay, are immunoassays that detect amphetamine and/or methamphetamine. The DRI® Amphetamines Assay has cutoff levels of 500 ng/mL for amphetamine and 1000 ng/mL for methamphetamine with 58.0% concordance between the immunoassay and GC/MS at the 500 ng/mL cutoff. The manufacturer states, "a positive result by this assay should be confirmed by another nonimmunological method such as GC, TLC or GC/MS (Microgenics, 2016)." Many false-positives can occur due to the high number of cross-reactants, including over-the-counter medicines and dietary supplements (Hoffman, 2021; Moeller et al., 2017). Even metformin, a medication prescribed to treat diabetes, can give false-positives although the mechanism of cross-reactivity is unknown (Fucci, 2012).

Phencyclidine

Phencyclidine (PCP), a *N*-methyl-*D*-aspartic acid (NMDA) receptor antagonist, is a dissociative anesthetic that can be abused for its euphoric properties. Also known as angel dust, PCP was the first non-natural man-made DOA (Bertron et al., 2018). Throughout the 1980s and 1990s, the use of PCP declined considerably; however, the Drug Abuse Warning Network has reported a 400% increase in emergency room visits due to PCP use in 2005 – 2011 (Moeller et al., 2017). PCP is typically screened using an immunoassay, and qualitative screening tests, such as CEDIA®, report a 100% reactivity at a PCP concentration of 25 ng/mL (Microgenics, 2015). Unfortunately, many compounds can interfere with the PCP immunoassay, including tramadol (Ly et al., 2012), dextromethorphan, alprazolam, clonazepam, and carvedilol (Rengarajan & Mullins, 2013). Some have reported that diphenhydramine (Benadryl®) also yields false-positive results (Brahm et al., 2010; Levine & Smith, 1990), but other studies have reported it to be statistically insignificant (Rengarajan & Mullins, 2013). The FDA approved Wondfo Phencyclidine



Reimbursement Policy

Urine Test is an immunochromatographic assay which can identify PCP in human urine with a cutoff of 25 ng/mL (FDA, 2019). Nonetheless, this is considered a preliminary testing method and results should be confirmed with gas chromatography/mass spectrometry (GC/MS) techniques.

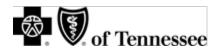
Marijuana/THC/Cannabinoids

According to the CDC, the most recent National Survey on Drug Use and Health (NSDUH), conducted by SAMHSA in 2013, showed that approximately 7.5% of people 12 years and older in the U.S. were current users of marijuana, which was up from 5.8% from 2007 (CDC, 2015). Moreover, the CDC reports that the Monitoring the Future (MTF) survey of 8th, 10th, and 12th graders in the U.S. shows that the rate of marijuana usage has remained steady for more than two decades even though many states and municipalities have changed their legislation. Approximately 5.8% of 12th graders reported daily use of marijuana (CDC, 2018a).

Immunoassays for marijuana do not detect tetrahydrocannabinol (THC) directly because THC rapidly metabolizes in vivo (within hours of use). Instead, these assays detect delta-9-THC, a metabolite, which can remain in either the serum or urine for days to weeks, depending on the extent of exposure (Hoffman, 2021). Older urine immunoassays for marijuana were prone to false-positive results (Altunkaya & Smith, 1990; Rollins et al., 1990), but current testing methods are less prone to falsepositives (Hoffman, 2021). Due to the legalization of marijuana in certain locales as well as an increase in the potency of the THC in some strains of marijuana, fear of false-positive results due to second-hand smoke has increased. Recent studies show, though, that this is unlikely. None of the individuals tested positive using an immunoassay with a cutoff level of more than 20 ng/mL provided that the room was well-ventilated. If the room was not ventilated, then 4 of 6 individuals tested positive after 1 hour of exposure if the immunoassay had a cutoff level of 20 ng/mL but only 1 individual tested positive at the federal cutoff level of 50 ng/mL under the same conditions (Cone et al., 2015; Herrmann et al., 2015; Moeller et al., 2017). False positive results for THC have also been caused by medications such as Pantoprazole (Vohra et al., 2019). However, Vohra et al. (2019) completed a small study (n=12) and found that oral proton pump inhibitors (such as Pantoprazole) did not cause false-positive THC results with the THC One Step Marijuana Test Strip. This test strip is a rapid chromatographic immunoassay which detects the delta-9-THC metabolite at a cutoff concentration of 50 ng/mL (Xlar, 2002).

Cocaine

Cocaine is an alkaloid produced biosynthetically by *Erthroxylum coca*, which is a plant native to western South America; for thousands of years, South Americans have chewed on the dried coca leaves or consumed coca tea to release cocaine in saliva (Drake & Scott, 2018). Pure cocaine was first isolated in the 1880s and was legal in the United States during the second half of the 19th century (Nelson & Odujebe, 2019). It was once a main ingredient of Coca-Cola. Cocaine is now illegal in the United States; importing coca leaves or coca tea is also illegal in the United States but is legal in other countries. Medicinal use of cocaine is typically limited to use in minor otolaryngologic procedures or as a topical anesthetic (Hoffman, 2021). It has vasoconstrictive properties, making it useful in limiting bleeding during nose and throat surgeries (Nelson & Odujebe, 2019).



Reimbursement Policy

Cocaine is a powerful nervous system stimulant and is highly addictive. According to the CDC (2019), cocaine was involved in almost 1 in every 5 overdose-related deaths in the United States in 2017, leading to 14,000 cocaine-related deaths. In 2016, almost 5 million Americans reported regular cocaine use, which was approximately 2% of the population (CDC, 2019).

Cocaine has three main metabolites--benzoylecgonine (>50 %), ecgonine methyl ester (32-49%) and norcocaine (5%) (Nelson & Odujebe, 2019). With benzoylecgonine identified as the major urinary metabolite of cocaine, it is usually tested for in blood, urine, hair, saliva, and meconium. Immunoassays are the most specific technique to detect the cocaine metabolite benzoylecgonine; false-positive results are very uncommon (Hoffman, 2021). Cocaine is metabolized very rapidly and may only be detectable in blood and urine for a few hours; however, benzoylecgonine can be detected in the urine for several days if cocaine use is intermittent or very heavy (Nelson & Odujebe, 2019). Appropriate urine tests distinguish between cocaine use and coca leave/tea use because different metabolites are formed from each. The DRI Cocaine Metabolite Assay, developed by Thermo Fisher, is an FDA-approved enzyme immunoassay that uses a specific antibody to detect benzoylecgonine in urine (FDA, 2018). This immunoassay has a concentration cutoff of 150 ng/mL-300 ng/mL.

Clinical Utility and Validity

For acute clinical management of most patients, DOA monitoring is of limited value. Studies have indicated that in specific settings DOA screening does have value, particularly for drug treatment programs, pain management, and/or psychiatric treatment. A large retrospective study (n = 470 patients) by Michna et al. (2007) showed that 20% of individuals in pain management programs tested positive for illicit substances when random screenings were performed. Further, Knezevic et al. (2017) performed a study showing the effect of urine drug testing on patient compliance. Five hundred patients provided supervised urine toxicology samples, 386 of which were compliant with prescribed medications. The patients were educated about their results, and 77 of the noncompliant patients were tested again. Of these 77 patients, 49 had improved compliance (Knezevic et al., 2017). This supports the previous findings of a smaller study by Jamison and colleagues that reported a significant increase in compliance for high-risk chronic pain patients on opioid therapy when monitored by UDT (Jamison et al., 2010). Another study also supports UDT for patients on long-term opioid therapy by showing that "monitoring both urine toxicology and aberrant behavior in chronic-pain patients treated with opioids identified more problem patients than by monitoring either alone (Katz et al., 2003)."

These findings are considerably more favorable than those of the systematic review conducted by Starrels et al. (2010) of eleven different studies that found substantial variation in reduction of opioid misuse in patients with chronic pain. These researchers discovered that "the proportion of patients with opioid misuse after treatment agreements, urine drug testing, or both varied widely (3% to 43%)" and concluded that "relatively weak evidence supports the effectiveness of opioid treatment agreements and urine drug testing in reducing opioid misuse by patients with chronic pain (Starrels et al., 2010)." Even with the controversy, Christo et al. (2011) recommends using an algorithmic approach for urine drug testing where UDT is used to establish "a baseline measure of risk, as well as monitoring for compliance" (Christo et al., 2011), an approach also supported by the Texas Pain Society (Owen et al., 2012).



Reimbursement Policy

Additionally, other scenarios may utilize DOA testing to alter medical management. Patients with seizure disorders, such as epilepsy, who are on antiepileptic medications that block sodium channels (including phenytoin, lamotrigine, and carbamazepine) could benefit from DOA testing since cocaine can interact pharmacokinetically with these drugs (Smith & McBride, 1999; Wilfong, 2020). DOA screening to check for cocaine can be used prior to administration of beta-adrenergic antagonists. For patients who exhibit acute psychosis with no apparent or known cause, DOA screening can be used to detect possible stimulants (Hoffman, 2021; McClellan & Stock, 2013). Alternatively, psychiatric pre-administration acetaminophen or salicylate screening is deemed unnecessary by Farkas et al. (2021) following their multicenter retrospective study. The authors analyzed 33,439 tests over 10 years from three different Veteran's Administration emergency departments. There were no toxicity diagnoses. The authors suggest that the testing is "unnecessary and wasteful" (Farkas et al., 2021).

For monitoring a drug therapy regimen, some have proposed using quantitative, definitive testing (Couto et al., 2009, 2011; Kell, 1994; Pesce et al., 2012). Small studies by Couto and colleagues reported concordance correlation coefficients of 0.677 (n = 20) for assessing adherence to a hydrocodone regimen and 0.689 (n = 36) for an oxycontin regimen using normalized algorithms (Couto et al., 2009, 2011). Other studies have shown that due to the variability in pharmacokinetics, pharmacodynamics, and pharmacogenetics between individuals, such quantitative testing does not correlate to "patient compliance with a drug dosage using commercial algorithms" (Nafziger & Bertino, 2009). Another study by McEvoy et al. (2014) aiming to assess urine levels of aripiprazole and its metabolites for patients on an aripiprazole regimen, at best, only found an R² value of 0.7 even when adjusted for age, weight, sex, urine creatinine values, height, urine specific gravity, and dosage range. "Unadjusted urine levels of aripiprazole and metabolites are not strongly related to aripiprazole dosing...variance in urine metabolite levels accounted for by medication dose was relatively low for each individual drug/metabolite, [R²] only 0.13 to 0.23 (McEvoy et al., 2014)." Even the study by Couto notes the limitations concerning pharmacogenetics, excluding any patient who was "determined to be poor, rapid, or ultra-rapid CYP2D6 metabolizers (Couto et al., 2011)."

A study performed by Snyder et al. (2017) assessed the accuracy of enzyme immunoassays (EIAs) for patients being treated for chronic pain. A total of 530 patient samples were taken, and the immunoassays were evaluated for accuracy. The EIAs showed an overall sensitivity of 78.5% (detecting 543 of the 692 LC-MS/MS positives). Unfortunately, "21% of EIA for opiates show false negative results." The authors conclude, "LC-MS/MS methods are superior in terms of sensitivity and number of compounds that can be screened, making this a better method for use in pain management (Snyder et al., 2017)."

A retrospective chart review was conducted by Vopat et al. (2020) for a community-based practice, where 166 patients were examined. Motivated by studies that showed increases in post-operative orthopedic complications associated with pre-operative opioid use, the authors set out to determine whether urine drug screening (UDS) could be an effective screening tool for detecting opioid and illicit drugs prior to joint arthroplasty procedures. In the review, positive UDS results were compared to self-reported history of prescribed opioids. The authors demonstrated using four drug panels that of the 166 patients screened with UDS, 64 (38.6%) tested positive for opiate/opioids, while 7 (4.2%) tested positive for amphetamines, 6 (3.6%) for cannabinoids, and 2 (1.2%) for other drugs, with one participant testing positive across multiple panels. However, it was also admitted that the study may have limited power,






given that the population came from a single clinic with a limited number of cases. The narrow detection time of using urine detection screening also presents an issue; for example, drugs such as oxycodone may not be detected if administered more than three days before testing, leading to underestimation. Moreover, the data was not normalized for duration and dosage of opioid use, which are believed to contribute to clinical outcomes. However, the authors ultimately concluded that "With a significant number of patients testing positive for opioids without evidence of a previous prescription, UDS may be beneficial for initial risk assessment for patients undergoing JA procedures" (Vopat et al., 2020).

Palamar et al. (2019) completed research to determine the effectiveness of hair versus urine testing to detect or validate drug use. Data from 532 adults was used in this study. All participants reported using heroin or a nonmedical prescription opioid in the past month. Urine samples were obtained from all participants and almost 80% of participants provided hair samples. "Compared to hair testing, urine testing was able to confirm higher proportions of self-reported use of heroin/opioids (85.5% vs. 80.9%), marijuana (73.9% vs. 22.9%), benzodiazepines (51.3% vs. 15.1%), and methadone (77.0% vs. 48.7%), while hair testing was more likely to detect reported cocaine use (66.3% vs. 48.0%) (Ps<.01). Compared to hair testing, urine testing was more likely to detect unreported use of marijuana (11.3% vs. 0.9%), and benzodiazepines (14.4% vs. 5.4%), and hair testing was more likely to detect unreported use of cocaine (27.0% vs. 5.8%) and oxycodone (19.7% vs. 1.4%) (Palamar et al., 2019)." When used together, hair testing increased the detection of cocaine and/or oxycodone use from 14% to 22%. This is not surprising as cocaine is metabolized very quickly and may be undetectable in urine within hours to a few days depending on use (Nelson & Odujebe, 2019).

Böttcher et al. (2019) evaluated the analytical findings in oral fluid after oral fluid heroin intake. The study used 6-acetylmorphine (6-AM) as the target analyte. 2814 samples from 1875 patients were included. At a cut-off of 1 ng/mL "neat" (undiluted) oral fluid, 406 samples contained at least one opiate in the drug screening. 314 of these samples had a measured 6-AM concentration of \geq 1 ng/mL. The authors also noted that the positive rates for opiates in oral fluid and urine were identical at 13.5% (in similar populations of patients). The authors concluded that 6-AM "…makes OF drug testing for detecting heroin use more effective than urine drug testing when using highly sensitive mass spectrometry methods (Böttcher et al., 2019)."

A study by Krasowski et al. (2020) used data from a College of American Pathologists survey on urine drug testing and screening proficiency to greater understand the strengths and weaknesses of immunoassays in drug testing. The authors note that there is a strong clinical interest for urine drug testing, and that both opiate and amphetamine immunoassays were highly variable regarding cross-reactivity for drugs other than the actual assay calibrator. The authors also found that "urine drug testing availability does not parallel prevailing patterns of drug prescribing and abuse patterns. In particular, specific immunoassays for synthetic opioids and a lower positive cutoff for opiate immunoassays may be underused, whereas immunoassays for barbiturates, methadone, propoxyphene, and phencyclidine may be overused (Krasowski et al., 2020)."

Argoff et al. (2018) published consensus report regarding "urine drug monitoring (UDM) in patients with chronic pain who are prescribed opioids." It is important to note that this publication was sponsored by major toxicology laboratories. The specialists convened were "an interdisciplinary group of clinicians with expertise in pain, substance use disorders, and primary care". They have issued recommendations



Policy

based on their review of relevant literature, existing guidelines and their clinical experiences in UDM. Their relevant recommendations are listed below:

- "Use definitive UDM testing (e.g., with GC-MS, LC-MS, or LC-MS/MS) as the most accurate method
 for assessing baseline opioid use and opioid misuse in almost all patients with chronic pain being
 considered for opioids as well as for ongoing monitoring of patients receiving opioids for chronic
 pain, unless presumptive testing is required by institutional or payer policies." The guideline
 acknowledges that "The recommendations in this consensus are intended to be considered
 together with practical clinical and payer concerns. When required by payers and institutions,
 immunoassays may be sufficient for monitoring low-risk patients, particularly when clinicians and
 patients engage in open communication."
- "Perform UDM at baseline in patients prescribed opioids for chronic pain. During ongoing monitoring, perform UDM at least annually for low-risk patients, two or more times per year for moderate-risk patients, and three or more times per year for high-risk patients. Additional monitoring can be performed at any risk level as frequently as necessary according to clinical judgment (Argoff et al., 2018)".

VII. Guidelines and Recommendations

Several organizations recognize the benefit of drug screening/testing for the identification and management of drug misuse and abuse; however, standard guidelines for who should be tested, what test should be used, and how frequently testing should occur, are lacking.

Centers for Disease Control and Prevention (CDC)

In 2016, the CDC published guidelines for prescribing opioids for chronic pain (Dowell et al., 2016). Within the guidelines, the CDC recommends that clinicians should consider urine drug testing prior to discontinuing opioids to determine possibility of withdrawal. The CDC also recommends that "when prescribing opioids for chronic pain, clinicians should use urine drug testing before starting opioid therapy and consider urine drug testing at least annually to assess for prescribed medications as well as other controlled prescription drugs and illicit drugs (recommendation category: B, evidence type: 4)." The CDC states that "urine drug tests can provide information about drug use that is not reported by the patient. In addition, urine drug tests can assist clinicians in identifying when patients are not taking opioids prescribed for them, which might in some cases indicate diversion or other clinically important issues such as difficulties with adverse effects (Dowell et al., 2016)."

Concerning the frequency of urine drug testing, they state, "While experts agreed that clinicians should use urine drug testing before initiating opioid therapy for chronic pain, they disagreed on how frequently urine drug testing should be conducted during long-term opioid therapy. Most experts agreed that urine drug testing at least annually for all patients was reasonable. Some experts noted that this interval might be too long in some cases and too short in others, and that the follow-up interval should be left to the discretion of the clinician. Previous guidelines have recommended more frequent urine drug testing in patients thought to be at higher risk for substance use disorder. However, experts thought that predicting risk prior to urine drug testing is challenging and that currently available tools do not allow clinicians to reliably identify patients who are at low risk for substance use disorder (Dowell et al., 2016)."





The CDC also published a guideline "Quality Improvement and Care Coordination: Implementing the CDC Guideline for Prescribing Opioids for Chronic Pain" to provide guidance to healthcare systems and practice leaders. In it, the CDC details specific procedures to take when "unexpected results" appear.

- When the UDT is negative for a prescribed opioid, the CDC recommends repeating the test "using chromatography" and to specify the drug of interest.
- When the UDT is positive for a non-prescribed opioid, benzodiazepines, or illegal drugs, the CDC recommends repeating the UDT regularly.
- When the urine sample has a creatinine level of <2-3 mmol/L or < 20 mg/dL, the CDC recommends repeating the UDT.
- When the urine sample is cold, the CDC recommends repeating the UDT (CDC, 2018b).

American Academy of Family Physicians (AAFP)

The AAFP published in 2019 recommendations concerning ordering and interpreting urine drug tests. They state, "Several federal and state regulations have been enacted that recommend or require urine drug testing in patients receiving long-term opioid therapy. Similar guidance may apply to patients receiving long-term benzodiazepine or stimulant therapy. (Kale, 2019)." They state that the frequency of urine drug testing depends on individual risk factors and is ultimately left to the attending physician; however, they do state a recommended frequency for urine drug testing given in the table below:

Recommended Frequency for Urine Drug Testing (Kale, 2019)		
Level of misuse risk	Frequency of testing	
Low (no risk factors)	Every 6 to 12 months	
Moderate	Every 3 to 6 months	
High (mental health disorder, substance use disorder, prior	Every 1 to 3 months	
opioid misuse, aberrant behavior*) or opioid dosage >120		
morphine milligram equivalents		
*Aberrant behavior includes, but is not limited to, lost prescriptions, multiple requests for early		

refills, opioid prescriptions from multiple physicians, unauthorized dose escalation, and apparent intoxication.

They state the following clinical recommendation: "Urine drug testing can be used to monitor compliance with prescribed therapy and detect the use of nonprescribed and illicit substances, especially opioids, benzodiazepines, and heroin."

In 2020, the AAFP provided a clinical preventive service recommendation on screening for opioid use disorder, stating that "The AAFP recommends that clinicians selectively screen and refer adults aged 18 years and older to OUD treatment after weighing the benefits and harms of screening and treatment. Clinicians should consider all benefits and harms including health, social, and legal outcomes. Screening programs should only be implemented if services for accurate diagnosis, effective treatment, and psychosocial supports can be offered or referred" (AAFP, 2020) This recommendation falls under the



Reimbursement Policy

category of grade C, or the recommendation provides "at least moderate certainty that the net benefit is small".

Federation of State Medical Boards (FSMB)

The FSMB indicates in their Guidelines for Chronic Use of Opioid Analgesics policy that for patients being prescribed opioids for chronic pain management that the initial workup should include a system review and relevant physical examination, as well as laboratory investigations as indicated (FSMB, 2017). They also note the utility of periodic and unannounced testing for monitoring adherence to the patient's treatment plan and to detect non-prescribed drugs. Regarding frequency of testing, "Patients being treated for addiction should be tested as frequently as necessary to ensure therapeutic adherence, but for patients being treated for pain, clinical judgment trumps recommendations for frequency of testing (FSMB, 2017)."

Additionally, relative to how testing should be performed, the Federation of State Medical Boards notes that POC tests have significant limitations in both sensitivity and specificity, and therefore "the use of point of care testing for the making of more long term and permanent changes in management of people with the disease of addiction and other clinical situations may not be justified until the results of confirmatory testing with more accurate methods ... are obtained." They do state, "Urine may be the preferred biologic specimen for testing because of its ease of collection and storage and the cost-effectiveness of such testing. When such testing is conducted as part of pain treatment, forensic standards are generally not necessary and not in place (FSMB, 2017)." They also note that initial testing could be done using immunoassays and followed up by a more specific technique, such as GC/MS or other chromatography-based technique. They highlight the importance of knowing specific drug and metabolites, "not just the class of drug" for the pain management.

American Academy of Pain Medicine

The AAPM notes that "urine and/or blood drug screening... may be helpful in ruling out the issue of diversion," along with other non-testing actions. They also note that "when appropriate, the patient should undergo a baseline drug screening exam." They highlight the importance of random urine drug screening for the ongoing monitoring of patient compliance to the treatment plan (AAPM, 2013).

The AAPM also co-sponsored guidelines with the American Association for Clinical Chemistry in 2018. These guidelines by Langman and Jannetto (2018) are shown below.

American Association for Clinical Chemistry (AACC)

In 2017, the AACC published their guidelines titled *Using Clinical Laboratory Tests to Monitor Drug Therapy in Pain Management Patients* (Jannetto et al., 2017). These guidelines were reaffirmed in 2018 and co-sponsored by the AAPM (Langman & Jannetto, 2018). The AACC lists medications in tiers to guide ordering of tests. Tier 1 is "routine monitoring" and includes frequently abused drugs as well as drugs frequently prescribed to pain management patients. Benzodiazepines, amphetamines, and barbiturates are in this tier. Anticonvulsants and antidepressants fall in tier 2, which is as follows: "High-risk patients with known history of abuse for this medication or prevalence of drug use is endemic to local region,

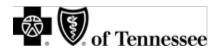




risky polypharmacy, multiple providers, or if prescribed and patient shows lack of efficacy or toxicity" (Jannetto et al., 2017). Antipsychotics fall in tier 3: which should be ordered "as clinically indicated."

The NACB [AACC] lists their recommendations with a grade for the quality of evidence as well as the strength of recommendation. An A represents a strong recommendation, a B is moderate recommendation, and C is a recommendation against. For the quality of evidence, an "I" represents "consistent results from well-designed, well-conducted studies in representative populations" whereas an "II" means "Evidence is sufficient to determine effects, but the strength of the evidence is limited by the number, quality, or consistency of the individual studies; generalizability to routine practice; or indirect nature of the evidence." The NACB's recommendations are as follows (Jannetto et al., 2017; Langman & Jannetto, 2018):

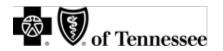
- "Testing biological specimens for drugs/drug metabolites is recommended and effective for detecting the use of relevant over-the-counter, prescribed and non-prescribed drugs, and illicit substances in pain management patients. Laboratory testing does not specifically identify most other outcomes, but should be used in conjunction with additional information to detect other outcomes in pain management patients. Strength of Recommendation: A; Quality of Evidence: I"
- "More frequent laboratory testing is recommended for patients with a personal or family history of substance abuse, mental illness, evidence of aberrant behavior, or other high-risk characteristics. Strength of Recommendation: A; Quality of Evidence: II"
- "Laboratory testing is recommended to identify the use of relevant over-the-counter medications, prescribed and non-prescribed drugs, and illicit substances in pain management patients. However, it does not effectively identify all non-compliance with the prescribed regimen. No single monitoring approach provides adequate information about the pattern or dose of patient drug use. Safest prescribing habits should include a combination of tools and laboratory test results to correctly detect outcomes. Strength of recommendation: A; Quality of evidence: III (pain management population), II (substance abuse disorder monitoring population)"
- "Laboratory testing is more effective than other physician tools for the detection of relevant overthe-counter, prescribed and non-prescribed drugs, and illicit substances in pain management patients and should be used routinely to monitor compliance. Strength of recommendation: A; Quality of evidence: II"
- "Urine testing is recommended for the detection of relevant over-the-counter medications, prescribed and nonprescribed drugs, and illicit substances in pain management patients. Strength of recommendation: B; Quality of evidence: II"
- "Based on level II evidence, baseline drug testing should be performed prior to initiation of acute or chronic controlled substance therapy. In addition, random drug testing should be performed at a minimum of one to two times a year for low-risk patients (based on history of past substance abuse/addiction, aberrant behaviors, and opioid risk screening criteria), with increasing frequency for higher-risk patients prescribed controlled substances. Strength of Recommendation: A; Quality of Evidence: II"
- "Serum or plasma is an acceptable alternate matrix for the detection of relevant over-the-counter medications, prescribed and non-prescribed drugs, and illicit substances in pain management





patients with end-stage renal failure (anuria). For dialysis patients, the blood (serum/plasma) should be collected prior to dialysis. Oral fluid testing can also be used for selected drugs (e.g. amphetamine, benzodiazepines, buprenorphine, tetrahydrocannabinol, cocaine, codeine, hydrocodone, hydromorphone, methadone, morphine, oxycodone, and oxymorphone). Strength of recommendation: A; Quality of evidence: III"

- "While definitive testing is recommended and preferred, urine immunoassays performed on laboratory-based analyzers offer some clinical utility to detect the use of relevant over-thecounter medications, prescribed and non-prescribed drugs, and illicit substances in pain management patients. However, physicians using immunoassay-based tests (especially amphetamine, benzodiazepine, and opiate immunoassays) must reference the package insert if testing in the physician's office or consult with laboratory personnel to evaluate the assay's capabilities and limitations for detecting specific medications within a drug class to prevent incorrect interpretation and to determine when additional testing is necessary. Strength of Recommendation: B; Quality of Evidence: II"
- "Qualitative definitive tests should be used over immunoassays since they are more effective at identifying relevant over-the-counter medications, prescribed and non-prescribed drugs, and illicit substances in pain management patients. Strength of Recommendation: A; Quality of Evidence: II"
- "Qualitative definitive tests should be used when possible over immunoassays for monitoring use (compliance) to relevant over-the-counter medications, prescribed and non-prescribed drugs, and illicit substances in pain management patients due to their superior sensitivity and specificity. Strength of Recommendation: A; Quality of Evidence: II"
- "POC (oral/urine) qualitative presumptive immunoassays offer similar performance characteristics to laboratory-based immunoassays and can detect some over-the-counter medications, prescribed and non-prescribed drugs, and illicit substances in pain management patients. However, physicians using POC testing must reference the POC package insert and/or consult laboratory personnel to accurately determine the assay's capabilities (especially amphetamine, benzodiazepine, and opiate immunoassays) and understand the limitations for detecting specific medications within a drug class to prevent incorrect assumptions or interpretation and to determine when additional testing is necessary. Strength of Recommendation: B; Quality of Evidence: II"
- "Qualitative immunoassay drug testing prior to prescribing controlled substances can be used to identify some illicit drug use and decrease adverse outcomes in pain management patients. Strength of Recommendation: B; Quality of Evidence: II"
- "Random urine testing for relevant over-the-counter medications, prescribed and non-prescribed drugs, and illicit substances is recommended to detect outcomes in pain management patients. Strength of Recommendation: A; Quality of Evidence: III (pain management population), II (substance abuse disorder monitoring population)"
- "Appropriately performed and interpreted urine POC immunoassay testing can be cost-effective for detecting use or inappropriate use of some over-the-counter medications, prescribed and



non-prescribed drugs, and illicit substances in pain management patients. Strength of Recommendation: B; Quality of Evidence: II"

- "Firstline definitive testing (qualitative or quantitative) is recommended for detecting the use of relevant over-the-counter medications, prescribed and non-prescribed drugs, and illicit substances in pain management patients. Strength of recommendation: A; Quality of evidence: II"
- "Recommend definitive testing for any immunoassay (laboratory-based or POC) result that isn't consistent with the clinical expectations in a pain management patient. Strength of recommendation: A; Quality of evidence: III"
- "Quantitative definitive urine testing is not more useful at detecting outcomes in pain management patients compared to qualitative definitive urine testing. Furthermore, quantitative definitive urine testing should not be used to evaluate dosage of administered drug or adherence to prescribed dosage regimen. However, quantitative urine definitive testing is recommended to identify variant drug metabolism, detect pharmaceutical impurities, or metabolism through minor routes. Quantitative results may also be useful in complex cases to determine the use of multiple opioids, confirm spiked samples, and/or rule out other sources of exposure (e.g. morphine from poppy seeds). Strength of recommendations: A; Quality of evidence: II"
- "The use of lower limit-of-detection cutoff concentrations can be more effective to detect use (either partial or full compliance) or the lack of use of relevant over-the-counter medications, prescribed and non-prescribed drugs, and illicit substances in pain management patients, especially those taking lower dosages. Strength of Recommendation: B; Quality of Evidence: II (Jannetto et al., 2017; Langman & Jannetto, 2018)"

American Pain Society/American Academy of Pain Medicine

The American Pain Society and American Academy of Pain Medicine joint guidelines panel released their opioid treatment guidelines titled *Clinical Guidelines for the Use of Chronic Opioid Therapy in Chronic Non-cancer Pain* in 2009. They addressed the monitoring of controlled substances use via UDT as part of a chronic opioid treatment (COT) program. The authors recommend periodic urine drug screening and suggest that random urine drug screens may be more informative than scheduled or routine testing. The guideline section on monitoring (Section 5) states:

- "5.1: Clinicians should reassess patients on COT periodically and as warranted by changing circumstances. Monitoring should include documentation of pain intensity and level of functioning, assessments of progress toward achieving therapeutic goals, presence of adverse events, and adherence to prescribed therapies (strong recommendation, low-quality evidence).
- 5.2: In patients on COT who are at high risk or who have engaged in aberrant drug-related behaviors, clinicians should periodically obtain urine drug screens or other information to confirm adherence to the COT plan of care (strong recommendation, low-quality evidence).
- 5.3: In patients on COT not at high risk and not known to have engaged in aberrant drug-related behaviors, clinicians should consider periodically obtaining urine drug screens or other





information to confirm adherence to the COT plan of care (weak recommendation, low-quality evidence). Clinicians should periodically reassess all patients on COT. Regular monitoring of patients once COT is initiated is critical because therapeutic risks and benefits do not remain static" (Chou et al., 2009).

The American Pain Society guidelines state that for individuals at low risk for adverse outcomes, quarterly or semi-annual monitoring is sufficient. The risk for abuse may be measured using standard tools, such as the Screener and Opioid Assessment for Patients with Pain (SOAPP) and the Opioid Risk Tool. These types of tools may help clinicians assess the suitability of long-term opioid therapy for chronic pain patients and may help differentiate those patients who require more clinician monitoring while on long-term opioid therapy. Both tools may be self-administered at or prior to an office visit, or completed as part of an interview with a nurse, physician or psychologist (Chou et al., 2009).

American Society of Interventional Pain Physicians (ASIPP)

ASIPP issued evidence-based clinical practice guidelines to improve the quality of care through responsible opioid prescribing in non-cancer pain. They have described evidence assessment followed in Part 1 of the guidelines and the recommended guidance in Part 2.

ASIPP provides 11 recommendations including drug cut-offs and detection limits for drugs of abuse, drug cross-reactants, guidance on interpretation of unexpected results for urine drug testing and urine drug testing algorithm. In their algorithm, ASIPP proposes to perform baseline assessment of the patient with chronic pain using POC immunoassay. Then, depending on the result to continue either compliance monitoring with random POC immunoassay in 1-3 months if initial results were appropriate or explained, followed-up with random testing in 6-12 months if the result remains appropriate. In the case when inappropriate or unexplained results are obtained, confirmatory testing is proposed with repeat urine drug testing in one month or next appointment (Manchikanti et al., 2012).

In their recommendation 1D, level of evidence good, ASIPP states: "Urine drug testing (UDT) must be implemented from initiation along with subsequent adherence monitoring to decrease prescription drug abuse or illicit drug use when patients are in chronic pain management therapy." Additionally, they state, "In order to reduce prescription drug abuse and doctor shopping, adherence monitoring by UDT and PMDPs provide evidence that is essential to the identification of those patients who are non-compliant or abusing prescription drugs or illicit drugs." Level of evidence is fair (Manchikanti et al., 2012).

Agency Medical Directors' Group (AMDG)

The Washington State AMDG published an Interagency Guideline on opioid dosing for chronic noncancer pain. This guideline and related expert commentary support low-risk individuals having UDT up to once per year, moderate risk up to 2 per year, high risk individuals up to 3-4 tests per year, and individuals exhibiting aberrant behaviors should be tested at the time of the office visit (AMDG, 2015).

Supplemental guidance on prescribing opioids for postoperative pain was published by the AMDG in 2018. Specific opioid testing methods are not mentioned in these guidelines (AMDG, 2018).



Policy

Wisconsin Worker's Compensation Patient Care

Wisconsin's Worker's Compensation program recommends for any worker's compensation patient who will need opioid treatment for a period of more than 90 days, that the treating physician should follow these guidelines and or consider referral to a Pain Management specialist. In their document, they state that "urine drug screening before starting chronic opioid therapy is imperative" to verify that patient is not using illegal substances. In addition, according to their guidelines, compliance monitoring is mandatory for all patients on chronic opioid therapy with several tools including urine drug screen for the first visit and with aberrant behavior and unannounced urine drug screens thereafter (DWD, 2013).

American Society of Addiction Medicine (ASAM)

ASAM states quantification (assessing specific concentration of a drug) should not be used to determine adherence with a specific dosage or formulation regimen. There are, however, specific reasons for obtaining quantitative data. For example, quantification can help a clinician decide why the other opioids are present. Serial creatinine-corrected quantitative values can help the clinician distinguish cessation of drug use from continued drug excretion from ongoing drug use. Finally, the guidelines note that state laws may also guide testing decisions (ASAM, 2013).

In 2017, the ASAM recommended drug testing as "an important supplement to self-report because patients may be unaware of the composition of the substance(s) they have used (Jarvis et al., 2017)." They also recommend to not rely on the SAMHSA-5 panel as a routine drug panel. ASAM states that urine testing for amphetamines and benzodiazepines may be helpful when assessing potential use. The society also emphasizes that the results must be carefully analyzed due to specificity limitations in both immunoassays.

With regards to general testing, ASAM recommends random, unannounced testing as opposed to scheduled ones. They recommend, "presumptive testing should be a routine part of initial and ongoing patient assessment." Concerning definitive drug testing, they recommend, "Definitive testing techniques should be used whenever a provider wants to detect specific substances not identified by presumptive methods, quantify levels of the substance present, and refine the accuracy of the results. Definitive testing should be used when the results inform clinical decisions with major clinical or nonclinical implications for the patient (e.g. treatment transition, changes in medication therapies, changes in legal status) (Jarvis et al., 2017)." ASAM also considers GC/MS and LC-MS testing for confirmation of a presumptive positive test. For patients in substance abuse treatment, ASAM recommends frequent random testing (at least weekly) initially. Once the patient is stable in treatment, then the frequency can decrease (to at least monthly).

New York State Office of Addiction Services and Supports (OASAS)

The OASAS published guidelines on toxicology testing during treatment for substance use disorders. The guidelines specify that toxicology testing may include urine, blood, breath, oral fluid, sweat, and hair, but note that urine testing is the come common and validated method.

The guidelines outline when toxicology testing should be completed. Toxicology testing should be used during initial diagnosis to determine which substances have been used recently and to guide further





clinical decisions and testing. Toxicology testing should also be used to determine the level of care necessary, monitor treatment progress, monitor the use of secondary substances, to determine if symptoms are related to a substance, and when documentation of current substances is needed. Lastly, toxicology testing should be used for "return to use prevention" to help the patient make informed decisions.

The guidelines go on to outline how often toxicology tests should be administered. Toxicology testing should be completed upon patient intake, as requested by the patient, at random intervals throughout treatment (decreasing in frequency), and as clinically needed. The guidelines note that the window of detection for each substance must be considered when determining toxicology testing frequency. Participants in the New York State Drug Courts may require toxicology testing twice a week. Patients in opioid treatment programs require "at least eight random toxicology tests per year" (OASAS, 2021).

Texas Pain Society


The Texas Pain Society released detailed guidelines concerning urine drug testing (UDT) and its use in the practice of pain management. They do not recommend a prescribed regimen of UDT but rather leave it to the discretion of the physician. They do recommend random UDT over scheduled UDT. Concerning what should be included in a UDT, "Elements of UDT may include specific gravity, temperature at the time of sample collection, pH, creatinine concentration, and mass spectroscopic confirmatory testing for the following agents: opioids (fentanyl, oxycodone, oxymorphone, tramadol, methadone, hydrocodone, hydromorphone, morphine, codeine, propoxyphene, meperidine, buprenorphine, tapentadol, 6-mono-acetyl morphine [6-MAM])..."(Owen et al., 2012). Concerning the frequency of conducting UDTs, they recommend 1-2 tests per year for low-risk patients; 3-4 tests per year for moderate-risk patients; and "4 [per year] or every month, office visit, or every drug refill" for high-risk patients.

2014 Annals of Internal Medicine Review

In 2014 Nuckols and colleagues released an extensive review of guidelines on prescribing and monitoring opioids from more than ten different societies and organizations in the *Annals of Internal Medicine*. No consensus concerning urine drug monitoring or testing was noted across all guidelines; in fact, the APS-AAPM noted to use UDT only "if risk is high; consider otherwise." The NOUGG recommends that, if UDT is used, to consider pros and cons (expert consensus). The Colorado Division of Workers Compensation requires mandatory UDT. The VA/DoD and ASIPP uses UDT to establish a baseline followed by random testing during treatment whereas the ACOEM and UMHS uses UDT to establish a baseline followed by either a minimum of quarterly testing or annual testing, respectively (Nuckols et al., 2014).

Substance Abuse and Mental Health Services Administration (SAMHSA)

These guidelines are for the certification for opioid treatment programs (OTPs). OTPs require certification before they can dispense opioids to treat opioid addiction. SAMHSA recommends benzodiazepines and amphetamines at a minimum be tested before admission to any opioid treatment program. Barbiturates are also strongly recommended to be tested at regular intervals during the



Reimbursement Policy

program. Testing is not limited to these classes of drugs and may vary from individual to individual (SAMHSA, 2007).

SAMHSA federal guidelines for opioid treatment programs were updated in 2015. These guidelines state that "Clinicians should determine the drug-testing regimen by analyzing community drug-use patterns and individual medical indications. It is strongly recommended that benzodiazepines, barbiturates, and alcohol (using the ethyl glucuronide test) be included in drug screening and testing panels (SAMHSA, 2015, 2017)." The guidelines also state that "OTPs often perform onsite point of collection (POC) tests using sensitive and automated immunoassay (IA) technologies that screen urine or oral fluid samples for a relatively narrow range of drug classes (e.g. amphetamines, barbiturates, benzodiazepines, opioids) and a limited number of specific drugs. POC tests such as IAs have a place in clinical decision making, but are not by themselves adequate to satisfy the regulatory requirements for drug use testing services (SAMHSA, 2015)."

In 2020, SAMHSA published guidelines regarding use of oral fluid for federal workplace drug testing programs. In it, they remarked that "The Department believes that collecting and testing oral fluid specimens according to the requirements in these Guidelines is an efficient means to detect illicit drug use and ensures that the oral fluid test results are forensically and scientifically supportable." SAMHSA writes that several reasons demanded the need for regulation of oral fluid testing, such as the need to decrease invalid urine tests. SAMHSA writes that an oral fluid specimen may be used for the following reasons: "a federal agency applicant/preemployment test, a random test, a reasonable suspicion/cause test, a post-accident test, a return to duty test, or a follow-up test. (SAMHSA, 2020)".

American Association for the Treatment of Opioid Dependence Inc. (AATOD)

The AATOD recommends cessation of benzodiazepines before admission to an opioid treatment program (OTP). Gradually tapering off to a lower dose is also acceptable, but benzodiazepine use must be addressed prior to an OTP admission. The AATOD recommends toxicology screening for benzodiazepines, as well as routine checks of each state's Prescription Monitoring Drug Program. Confirmatory testing may also be used (AATOD, 2017).

Department of Health and Human Services (HHS)

The HHS has provided guidelines on Federal Workplace Drug Testing Programs. Federal agencies must comply with these guidelines by October 1, 2017. Each specimen must be tested for marijuana and cocaine metabolites, phencyclidine, opioids, and amphetamines. Validity tests such as creatinine, specific gravity, pH, and oxidizing adulterants must be performed on each specimen. Additional testing must be performed on any abnormal specimens, such as unusual color or smell. Additional drugs may be tested for if the federal agency has reasonable suspicion or the testing is done post-accident. Additional approval is required. The criteria for an adulterated specimen are as follows: pH <4 or >11, nitrite concentration >500 mcg/mL, chromium concentration >50 mcg/mL, and including but not limited to halogens, surfactants, pyridines. Unusual creatinine or specific gravity may also cause a specimen to be invalid (HHS, 2017).

American Academy of Child and Adolescent Psychiatry (AACAP)





AACAP notes, "Toxicology screens are indicated for acute onset or exacerbations of psychosis when exposure to drugs of abuse cannot otherwise be ruled out. Genetic testing is indicated if there are associated dysmorphic or syndromic features (McClellan & Stock, 2013)."

World Federation of Societies of Biological Psychiatry (WFSBP)

The WFSBP states that drug screening (urine and blood) should be sought for schizophrenia patients as "presence of substance abuse or dependence is often not recognized and systematically assessed, especially if such a patient is seen during an acute psychotic episode" (WFSBP, 2015).

National Institute for Health and Care Excellence (NICE)

NICE notes that appropriate blood tests (such as glucose, calcium, and so on) should be considered in adults to identify potential causes or co-morbidities. NICE also acknowledges that children may be tested to exclude other diagnoses or determine an underlying cause of the epilepsy. They also state, "In children and young people, other investigations, including blood and urine biochemistry, should be undertaken at the discretion of the specialist to exclude other diagnoses, and to determine an underlying cause of the epilepsy (NICE, 2018, 2020)."

American Academy of Neurology (AAN)

The AAN states that "toxicology testing may be considered in children with status epilepticus, when no apparent etiology is immediately identified" (AAN, 2018).

Department of Veterans Affairs/Department of Defense (VA/DOD)

In 2015, the VA/DOD issued recommendations surrounding the screening and treatment of substance use disorders. In it, it was recommended that "For patients in general medical and mental healthcare settings, we recommend screening for unhealthy alcohol use annually using the three-item Alcohol Use Disorders Identification Test-Consumption (AUDIT-C) or Single Item Alcohol Screening Questionnaire (SASQ)" (DVA & DOD, 2015).

In 2017, the VA/DOD published clinical practice guidelines for opioid therapy for chronic pain. These guidelines recognize that "UDT and confirmatory testing is an additional method of examining for patient substance misuse" (DOD, 2017). The guidelines also state that "It is critical that the UDT and confirmatory testing be done in a timely, confidential, accurate, and easily available manner to assure the prescribers, patients, and public that safety, fairness, and trust are being addressed (DOD, 2017)." The VA/DOD also recognizes the three main types of UDTs: immunoassay, GC/MS confirmatory testing and LC/MS confirmatory testing.

With respect to antepartum use of alcohol, cigarettes, illicit drugs, and the like, these joint guidelines state "We recommend screening for use of tobacco, alcohol, illicit drugs, and unauthorized use of prescription medication because their use is common and can result in adverse outcomes" (strong recommendation) (DOD, 2018).

Anxiety Disorders Association of Canada (ADAC)



Policy

The ADAC recommends urine toxicology as part of the patient's baseline investigations if warranted. This urine toxicology assessment applies to anxiety and other related disorders, which include "panic disorder, agoraphobia, GAD, selective mutism, separation anxiety disorder, SAD (social phobia), specific phobia, substance/medication-induced anxiety disorder, as well as anxiety disorder due to another medical condition or not elsewhere classified" (Katzman et al., 2014).

American Psychiatric Association, Practice Guidelines for the Psychiatric Evaluation of Adults, 3rd Edition (2016) (APA, 2016)

The Association acknowledges that urine toxicology may provide clues to substance abuse during an initial psychiatric evaluation (APA, 2016).

World Health Organization (WHO)

The WHO released an intervention guideline for mental, neurological, and substance use disorder in non-specialized health settings. The WHO states that urine testing may be considered to confirm abstinence and to "consider occasional urine testing to confirm non-use." Under the section concerning the investigation of chronic drug use, they state to consider using urine drug screens "for emergency cases, a urine drug screen should be conducted whenever intoxication, withdrawal, or overdose is suspected, especially in cases when the person is unable to convey what they have ingested (WHO, 2016)." The WHO lists the following substances as psychoactive substances: alcohol, benzodiazepines, opioids, tobacco, cocaine, methamphetamines, amphetamine-type stimulants, khat, cannabis, tramadol, "volatile" solvents, MDMA, and hallucinogens.

American College of Obstetricians and Gynecologists (ACOG)

ACOG states that additional research is needed to better understand the effects of universal urine screening on clinical outcomes and recommend validated verbal screening tools instead. ACOG acknowledges that urine drug testing has been used to identify substance abuse and should only be performed in compliance with state's laws and with patient consent. ACOG also lists the following recommendations:

- "Screening for substance use should be part of comprehensive obstetric care and should be done at the first prenatal visit in partnership with pregnant woman. Screening based only on factors, such as poor adherence to prenatal care or prior adverse pregnancy outcome, can lead to missed cases and may add to stereotyping and stigma. Therefore, it is essential that screening be universal."
- "Routine screening should rely on validated screening tools, such as questionnaires, including 4Ps, NIDA, Quick Screen, and CRAFFT (for women 26 years or younger) (ACOG, 2017).

ACOG explicitly states, "Routine urine drug screening is controversial for several reasons. A positive drug test result is not in itself diagnostic of opioid use disorder or its severity. Urine drug testing only assesses for current or recent substance use; therefore, a negative test does not rule out sporadic substance use... Health care providers should be aware of t heir laboratory's test characteristics and request that





confirmatory testing with mass spectrometry and liquid or gas chromatography be performed as appropriate (ACOG, 2017)."

Society of Obstetricians and Gynaecologists of Canada (SOGC)

The SOGC recommends periodic drug screening for all pregnant women and all women of childbearing age (III-A). The recommended method of drug screening is a urine toxicology screen (II-2A); however, they state that prior to maternal drug toxicology testing is ordered that informed consent be obtained (III-B) (Wong et al., 2011).

Updated 2017 SOGC guidelines state that "When testing for substance use is clinically indicated, urine drug screening is the preferred method (II-2A) (Ordean et al., 2017)."

Canadian Paediatric Society (CPS)

In 2017, the CPS—in a position statement dealing with cannabis in Canada's children and youth—urged the following recommendation for healthcare providers: "Screen all children and youth for cannabis exposure and/or use and educate adolescents and families on the health risks and harms associated with cannabis" (Grant & Bélanger, 2017).

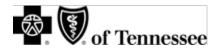
The CPS within their 2018 guidelines on ADHD in children and youth state, "Children with ADHD may also experience comorbid depressive symptoms, particularly as they approach adolescence and adulthood. There is increasing evidence of heterotypic continuity between these two conditions,

suggesting they may represent the same underlying construct for some children. The validity of BD diagnosis, particularly when broadly defined, remains controversial in preadolescent children... There is an increase in SUDs as children with ADHD reach adolescence and adulthood. It is possible that substance use occurs as an attempt to self-medicate. The treatment of ADHD comorbid with a SUD is complicated by risks for misuse and diversion of prescription stimulants (Gray et al., 2018)." The CPS makes no statement regarding mode of testing or frequency of testing.

VIII. Applicable State and Federal Regulations

DISCLAIMER: If there is a conflict between this Policy and any relevant, applicable government policy for a particular member [e.g., Local Coverage Determinations (LCDs) or National Coverage Determinations (NCDs) for Medicare and/or state coverage for Medicaid], then the government policy will be used to make the determination. For the most up-to-date Medicare policies and coverage, please visit the Medicare search website: <u>http://www.cms.gov/medicare-coverage-database/overview-and-quick-search.aspx</u>. For the most up-to-date Medicaid policies and coverage, visit the applicable state Medicaid website.

Food and Drug Administration (FDA)





Many labs have developed specific tests that they must validate and perform in house. These laboratory-developed tests (LDTs) are regulated by the Centers for Medicare and Medicaid (CMS) as high-complexity tests under the Clinical Laboratory Improvement Amendments of 1988 (CLIA '88). LDTs are not approved or cleared by the U. S. Food and Drug Administration; however, FDA clearance or approval is not currently required for clinical use.

IX. Evidence-based Scientific References

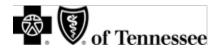
- AACC. (2017). Using Clinical Laboratory Tests to Monitor Drug Therapy in Pain Management Patients. <u>https://www.aacc.org/science-and-practice/practice-guidelines/using-clinical-laboratory-tests-</u> <u>to-monitor-drug-therapy-in-pain-management-patients</u>
- AAFP. (2020). Clinical Preventive Service Recommendation Opioid Use Disorder (OUD): Screening. AAFP. Retrieved 1/26 from <u>https://www.aafp.org/family-physician/patient-care/clinical-</u>recommendations/oud.html
- AAN. (2018). DIAGNOSTIC ASSESSMENT OF THE CHILD WITH STATUS EPILEPTICUS. http://tools.aan.com/professionals/practice/guidelines/Status_Epilepticus_clinician.pdf
- AAPM. (2013). Use of Opioids for the Treatment of Chronic Pain. <u>https://www.ashp.org/-</u> /media/assets/pharmacy-practice/resource-centers/pain-management-toolkit/docs/use-ofopioids-for-the-treatment-of-chronic-pain.ashx
- AATOD. (2017). Guidelines for Addressing Benzodiazepine Use in Opioid Treatment Programs (OTPs). <u>http://www.aatod.org/guidelines-for-addressing-benzodiazepine-use-in-opioid-treatment-programs-otps/</u>
- ACOG. (2017). Opioid Use and Opioid Use Disorder in Pregnancy. <u>https://www.acog.org/</u> /media/Committee-Opinions/Committee-on-Obstetric-Practice/co711.pdf
- ALFA. (2019).

https://www.cliawaived.com/web/items/pdf/ALF_03_3152_1_Panel_Drug_Test_Insert~493file1 .pdf

- Algren, D. A., & Christian, M. R. (2015). Buyer Beware: Pitfalls in Toxicology Laboratory Testing. *Mo Med*, *112*(3), 206-210. <u>https://www.ncbi.nlm.nih.gov/pmc/articles/PMC6170116/</u>
- Altunkaya, D., & Smith, R. N. (1990). Aberrant radioimmunoassay results for cannabinoids in urine. Forensic Sci Int, 47(3), 195-205.
- AMDG. (2015). Interagency Guideline on Prescribing Opioids for Pain. http://www.agencymeddirectors.wa.gov/Files/2015AMDGOpioidGuideline.pdf
- AMDG. (2018). Supplemental Guidance on Prescribing Opioids for Postoperative Pain. http://agencymeddirectors.wa.gov/Files/FinalSupBreeAMDGPostopPain091318wcover.pdf
- APA. (2016). THE AMERICAN PSYCHIATRIC ASSOCIATION PRACTICE GUIDELINES FOR THE PSYCHIATRIC EVALUATION OF ADULTS.

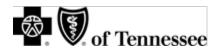
https://psychiatryonline.org/doi/pdf/10.1176/appi.books.9780890426760

Argoff, C. E., Alford, D. P., Fudin, J., Adler, J. A., Bair, M. J., Dart, R. C., Gandolfi, R., McCarberg, B. H., Stanos, S. P., Gudin, J. A., Polomano, R. C., & Webster, L. R. (2018). Rational Urine Drug Monitoring in Patients Receiving Opioids for Chronic Pain: Consensus Recommendations. *Pain Med*, 19(1), 97-117. <u>https://doi.org/10.1093/pm/pnx285</u>






- ASAM. (2013). Drug Testing: A White Paper of the American Society of Addiction Medicine (ASAM). <u>https://www.asam.org/docs/default-source/public-policy-statements/drug-testing-a-white-paper-by-asam.pdf</u>
- ASAM. (2017). Appropriate Use of Drug Testing in Clinical Addiction Medicine. file:///C:/Users/AHCS8430/OneDrive%20-%20AVALON%20HEALTH%20SERVICES,%20LLC/Desktop/ASAM%20Guidelines%20Appropriate% 20Use%20of%20Drug%20Testing%20in%20Clinical%20Addiction%20Medicine.pdf
- Becker, W., & Starrels, J. (2018, 07/05/2018). Prescription drug misuse: Epidemiology, prevention, identification, and management. Wolters Kluwer. <u>https://www.uptodate.com/contents/prescription-drug-misuse-epidemiology-preventionidentification-and-management</u>
- Becker, W., & Starrels, J. (2020, 12/8/2020). *Prescription drug misuse: Epidemiology, prevention, identification, and management*. Wolters Kluwer. Retrieved 1/28/2021 from https://www.uptodate.com/contents/prescription-drug-misuse-epidemiology-prevention-identification-and-management
- Bertron, J. L., Seto, M., & Lindsley, C. W. (2018). DARK Classics in Chemical Neuroscience: Phencyclidine (PCP). ACS Chem Neurosci, 9(10), 2459-2474. <u>https://doi.org/10.1021/acschemneuro.8b00266</u>
- Blank, A., Hellstern, V., Schuster, D., Hartmann, M., Matthee, A. K., Burhenne, J., Haefeli, W. E., & Mikus, G. (2009). Efavirenz treatment and false-positive results in benzodiazepine screening tests. *Clin Infect Dis*, 48(12), 1787-1789. <u>https://doi.org/10.1086/599109</u>
- Böttcher, M., Lierheimer, S., Peschel, A., & Beck, O. (2019). Detection of heroin intake in patients in substitution treatment using oral fluid as specimen for drug testing. *Drug Alcohol Depend*, 198, 136-139. <u>https://doi.org/10.1016/j.drugalcdep.2019.02.011</u>
- Brahm, N. C., Yeager, L. L., Fox, M. D., Farmer, K. C., & Palmer, T. A. (2010). Commonly prescribed medications and potential false-positive urine drug screens. *Am J Health Syst Pharm*, 67(16), 1344-1350. <u>https://doi.org/10.2146/ajhp090477</u>
- CDC. (2015, June 2015). *Nationwide Trends*. CDC. <u>https://www.drugabuse.gov/publications/drugfacts/nationwide-trends</u>
- CDC. (2017, 02/09/2017). Opioid Data Analysis and Resources. Centers for Disease Control and Prevention. Retrieved 10/01/2018 from <u>https://www.cdc.gov/drugoverdose/data/analysis.html</u>
- CDC. (2018a, December 2018). *Monitoring the Future Survey: High School and Youth Trends*. CDC. <u>https://www.drugabuse.gov/publications/drugfacts/monitoring-future-survey-high-school-youth-trends</u>
- CDC. (2018b). Quality Improvement and Care Coordination: Implementing the CDC Guideline for Prescribing Opioids for Chronic Pain Retrieved 2/1/2021 from <u>https://www.cdc.gov/drugoverdose/pdf/prescribing/CDC-DUIP-</u> <u>QualityImprovementAndCareCoordination-508.pdf</u>
- CDC. (2019). Other Drugs. https://www.cdc.gov/drugoverdose/data/otherdrugs.html
- CDC. (2022a). Drug Overdose Deaths. https://www.cdc.gov/drugoverdose/deaths/index.html
- CDC. (2022b). U.S. Opioid Dispensing Rate Maps. <u>https://www.cdc.gov/drugoverdose/rxrate-maps/index.html</u>
- Chou, R., Fanciullo, G. J., Fine, P. G., Adler, J. A., Ballantyne, J. C., Davies, P., Donovan, M. I., Fishbain, D.
 A., Foley, K. M., Fudin, J., Gilson, A. M., Kelter, A., Mauskop, A., O'Connor, P. G., Passik, S. D.,
 Pasternak, G. W., Portenoy, R. K., Rich, B. A., Roberts, R. G., . . . Miaskowski, C. (2009). Clinical



Guidelines for the Use of Chronic Opioid Therapy in Chronic Noncancer Pain. *The Journal of Pain*, *10*(2), 113-130.e122. <u>https://doi.org/10.1016/j.jpain.2008.10.008</u>

- Christo, P. J., Manchikanti, L., Ruan, X., Bottros, M., Hansen, H., Solanki, D. R., Jordan, A. E., & Colson, J. (2011). Urine drug testing in chronic pain. *Pain Physician*, *14*(2), 123-143. <u>https://www.painphysicianjournal.com/current/pdf?article=MTQ0NA%3D%3D&journal=60</u>
- Chua, I., Petrides, A. K., Schiff, G. D., Ransohoff, J. R., Kantartjis, M., Streid, J., Demetriou, C. A., & Melanson, S. E. F. (2020). Provider Misinterpretation, Documentation, and Follow-Up of Definitive Urine Drug Testing Results. *J Gen Intern Med*, 35(1), 283-290. <u>https://doi.org/10.1007/s11606-019-05514-5</u>
- Cone, E. J., Bigelow, G. E., Herrmann, E. S., Mitchell, J. M., LoDico, C., Flegel, R., & Vandrey, R. (2015). Non-smoker exposure to secondhand cannabis smoke. I. Urine screening and confirmation results. J Anal Toxicol, 39(1), 1-12. <u>https://doi.org/10.1093/jat/bku116</u>
- Couto, J. E., Webster, L., Romney, M. C., Leider, H. L., & Linden, A. (2009). Use of an algorithm applied to urine drug screening to assess adherence to an oxycontin regimen. *J Opioid Manag*, *5*(6), 359-364.
- Couto, J. E., Webster, L., Romney, M. C., Leider, H. L., & Linden, A. (2011). Use of an algorithm applied to urine drug screening to assess adherence to a hydrocodone regimen. *J Clin Pharm Ther*, *36*(2), 200-207. <u>https://doi.org/10.1111/j.1365-2710.2010.01236.x</u>
- DOD. (2017). VA/DoD CLINICAL PRACTICE GUIDELINE FOR OPIOID THERAPY FOR CHRONIC PAIN. https://www.healthquality.va.gov/guidelines/Pain/cot/VADoDOTCPG022717.pdf
- DOD. (2018). VA/DOD CLINICAL PRACTICE GUIDELINE FOR THE MANAGEMENT OF PREGNANCY. https://www.healthquality.va.gov/guidelines/WH/up/VADoDPregnancyCPG4102018.pdf
- Dowell, D., Haegerich, T. M., & Chou, R. (2016). CDC Guideline for Prescribing Opioids for Chronic Pain -United States, 2016. *MMWR Recomm Rep*, 65(1), 1-49. <u>https://doi.org/10.15585/mmwr.rr6501e1</u>
- Drake, L. R., & Scott, P. J. H. (2018). DARK Classics in Chemical Neuroscience: Cocaine. ACS Chem Neurosci, 9(10), 2358-2372. <u>https://doi.org/10.1021/acschemneuro.8b00117</u>
- DVA, & DOD. (2015). VA/DoD CLINICAL PRACTICE GUIDELINE FOR THE MANAGEMENT OF SUBSTANCE USE DISORDERS Retrieved 1/28/2021 from https://www.healthquality.va.gov/guidelines/MH/sud/VADoDSUDCPGRevised22216.pdf
- DWD. (2013). Chronic Opioid Clinical Management Guidelines for Wisconsin Worker's Compensation Patient Care. Dejpartment of Workforce Development, State of Wisconsin. <u>https://dwd.wisconsin.gov/wc/medical/pdf/CHRONIC%20OPIOID%20CLINICAL%20MANAGEME</u> NT%20GUIDELINES%20.pdf
- Eaton, K., & Lyman, G. (2019, 8/15/2019). *Dosing of anticancer agents in adults*. Wolters Kluwer. Retrieved 1/28/2021 from <u>https://www.uptodate.com/contents/dosing-of-anticancer-agents-in-adults</u>
- Eskridge, K. D., & Guthrie, S. K. (1997). Clinical issues associated with urine testing of substances of abuse. *Pharmacotherapy*, *17*(3), 497-510.
- Farkas, A., Lipanot, K., & Sherman, K. (2021). Routine Laboratory Screening for Acetaminophen and Salicylate Ingestion in Preadmission Psychiatric Patients Is Unnecessary. Ann Emerg Med, 77(6), 604-612. <u>https://doi.org/10.1016/j.annemergmed.2021.01.027</u>
- FDA. (2018). DRI Cocaine Metabolite Assay. https://www.accessdata.fda.gov/cdrh_docs/pdf18/K181499.pdf



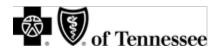
- FDA. (2019). *510(k) SUBSTANTIAL EQUIVALENCE DETERMINATION DECISION SUMMARY ASSAY ONLY TEMPLATE* <u>https://www.accessdata.fda.gov/cdrh_docs/reviews/K112395.pdf</u>
- FSMB. (2017). *Guidelines for the Chronic Use of Opioid Analgesics*. Federation of State Medical Boards. Retrieved 10/01/2018 from

https://www.fsmb.org/globalassets/advocacy/policies/opioid_guidelines_as_adopted_april-2017_final.pdf

- Fucci, N. (2012). False positive results for amphetamine in urine of a patient with diabetes mellitus. Forensic Sci Int, 223(1-3), e60. <u>https://doi.org/10.1016/j.forsciint.2012.08.010</u>
- Grant, C. N., & Bélanger, R. E. (2017). Position Statement: Cannabis and Canada's children and youth. *Pediatric Child Health*, 22(2), 98-102. <u>https://www.cps.ca/en/documents/position/cannabis-children-and-youth</u>
- Gray, C., Korczak, D., Andrews, D., & Bélanger, S. A. (2018). ADHD in children and youth: Part 1— Etiology, diagnosis, and comorbidity. *Paediatrics & Child Health*, *23*(7), 447-453. <u>https://doi.org/10.1093/pch/pxy109</u>
- Greller, H., & Gupta, A. (2020, 10/20/2020). *Benzodiazepine poisoning and withdrawal*. Wolters Kluwer. Retrieved 1/28/2021 from <u>https://www.uptodate.com/contents/benzodiazepine-poisoning-and-withdrawal?topicRef=13846&source=see_link#H9</u>
- Herrmann, E. S., Cone, E. J., Mitchell, J. M., Bigelow, G. E., LoDico, C., Flegel, R., & Vandrey, R. (2015). Non-smoker exposure to secondhand cannabis smoke II: Effect of room ventilation on the physiological, subjective, and behavioral/cognitive effects. *Drug Alcohol Depend*, 151, 194-202. <u>https://doi.org/10.1016/j.drugalcdep.2015.03.019</u>
- HHS. (2017). New HHS Guidelines for Drug Testing Panels Effective 10/1/17. <u>https://www.federalregister.gov/documents/2017/01/23/2017-00979/mandatory-guidelines-</u> for-federal-workplace-drug-testing-programs#h-114
- Hoffman, R. (2021, 1/15/2021). *Testing for drugs of abuse (DOA)*. Wolters Kluwer. Retrieved 1/28/2021 from <u>https://www.uptodate.com/contents/testing-for-drugs-of-abuse-doa</u>
- Jamison, R. N., Ross, E. L., Michna, E., Chen, L. Q., Holcomb, C., & Wasan, A. D. (2010). Substance misuse treatment for high-risk chronic pain patients on opioid therapy: a randomized trial. *Pain*, 150(3), 390-400. <u>https://doi.org/10.1016/j.pain.2010.02.033</u>


Jannetto, P., Bratanow, N., Clark, W., Hamill-Ruth, R., Hammett-Stabler, C., Huestis, M., Kassed, C., McMillin, G., Melanson, S., & Langman, L. (2017). *Using Clinical Laboratory Tests to Monitor Drug Therapy in Pain Management Patients*. AACC. Retrieved 10/01/2018 from <u>https://www.aacc.org/science-and-practice/practice-guidelines/using-clinical-laboratory-tests-</u> <u>to-monitor-drug-therapy-in-pain-management-patients</u>

- Jannetto, P. J., & Langman, L. J. (2018). Using Clinical Laboratory Tests to Monitor Drug Therapy in Pain Management Patients. *The Journal of Applied Laboratory Medicine: An AACC Publication*, 2(4), 471-472. <u>https://doi.org/10.1373/jalm.2017.025304</u>
- Jarvis, M., Williams, J., Hurford, M., Lindsay, D., Lincoln, P., Giles, L., Luongo, P., & Safarian, T. (2017). Appropriate Use of Drug Testing in Clinical Addiction Medicine. *J Addict Med*, *11*(3), 163-173. <u>https://doi.org/10.1097/adm.0000000000323</u>
- Jones, C. M., Mack, K. A., & Paulozzi, L. J. (2013). Pharmaceutical overdose deaths, United States, 2010. Jama, 309(7), 657-659. <u>https://doi.org/10.1001/jama.2013.272</u>
- Jones, J. (2016, 07/28/2016). *Clinical vs. Forensic: The Differences Cost More Than Just Money*. United States Drug Testing Laboratories. Retrieved 02/05/2019 from



http://www.usdtl.com/media/mediaarticles/clinical-vs-forensic-the-differences-cost-more-thanjust-money

- Kale, N. (2019). Urine Drug Tests: Ordering and Interpreting Results. *Am Fam Physician*, *99*(1), 33-39. <u>https://www.aafp.org/afp/2019/0101/p33.pdf</u>
- Kampman, K. (2018, 7/9/2018). Approach to treatment of stimulant use disorder in adults. Retrieved 1/28/2021 from <u>https://www.uptodate.com/contents/approach-to-treatment-of-stimulant-use-disorder-in-adults?search=stimulant%20abuse&source=search_result&selectedTitle=1~150&usage_type=de fault&display_rank=1</u>
- Kandel, D. B., Hu, M. C., Griesler, P., & Wall, M. (2017). Increases from 2002 to 2015 in prescription opioid overdose deaths in combination with other substances. *Drug Alcohol Depend*, *178*, 501-511. https://doi.org/10.1016/j.drugalcdep.2017.05.047
- Katz, N. P., Sherburne, S., Beach, M., Rose, R. J., Vielguth, J., Bradley, J., & Fanciullo, G. J. (2003).
 Behavioral monitoring and urine toxicology testing in patients receiving long-term opioid therapy. *Anesth Analg*, 97(4), 1097-1102, table of contents.
- Katzman, M. A., Bleau, P., Blier, P., Chokka, P., Kjernisted, K., Van Ameringen, M., Canadian Anxiety Guidelines Initiative Group on behalf of the Anxiety Disorders Association of Canada/Association Canadienne des troubles, a., McGill, U., Antony, M. M., Bouchard, S., Brunet, A., Flament, M., Grigoriadis, S., Mendlowitz, S., O'Connor, K., Rabheru, K., Richter, P. M. A., Robichaud, M., & Walker, J. R. (2014). Canadian clinical practice guidelines for the management of anxiety, posttraumatic stress and obsessive-compulsive disorders. *BMC psychiatry*, *14 Suppl* 1(Suppl 1), S1-S1. <u>https://doi.org/10.1186/1471-244X-14-S1-S1</u>
- Kell, M. J. (1994). Utilization of plasma and urine methadone concentrations to optimize treatment in maintenance clinics: I. Measurement techniques for a clinical setting. J Addict Dis, 13(1), 5-26. <u>https://doi.org/10.1300/J069v13n01_02</u>
- Knezevic, N. N., Khan, O. M., Beiranvand, A., & Candido, K. D. (2017). Repeated Quantitative Urine Toxicology Analysis May Improve Chronic Pain Patient Compliance with Opioid Therapy. *Pain Physician*, 20(2s), S135-s145.
- Krasowski, M. D., McMillin, G. A., Melanson, S. E. F., Dizon, A., Magnani, B., & Snozek, C. L. H. (2020). Interpretation and Utility of Drug of Abuse Screening Immunoassays: Insights From Laboratory Drug Testing Proficiency Surveys. Arch Pathol Lab Med, 144(2), 177-184. https://doi.org/10.5858/arpa.2018-0562-CP
- Langman, L. J., & Jannetto, P. J. (2018). Using Clinical Laboratory Tests to Monitor Drug Therapy in Pain Management Patients. <u>https://www.aacc.org/-/media/Files/Science-and-Practice/Practice-Guidelines/Pain-Management/LMPGPain-</u>
 - Management20171220.pdf?la=en&hash=19670524407619F78999AB60731A24CB4901939D
- Levine, B. S., & Smith, M. L. (1990). Effects of diphenhydramine on immunoassays of phencyclidine in urine. *Clin Chem*, *36*(6), 1258.
- Ly, B. T., Thornton, S. L., Buono, C., Stone, J. A., & Wu, A. H. (2012). False-positive urine phencyclidine immunoassay screen result caused by interference by tramadol and its metabolites. *Ann Emerg Med*, *59*(6), 545-547. <u>https://doi.org/10.1016/j.annemergmed.2011.08.013</u>
- Manchikanti, L., Abdi, S., Atluri, S., Balog, C. C., Benyamin, R. M., Boswell, M. V., Brown, K. R., Bruel, B.
 M., Bryce, D. A., Burks, P. A., Burton, A. W., Calodney, A. K., Caraway, D. L., Cash, K. A., Christo,
 P. J., Damron, K. S., Datta, S., Deer, T. R., Diwan, S., . . . Wargo, B. W. (2012). American Society of





Interventional Pain Physicians (ASIPP) guidelines for responsible opioid prescribing in chronic non-cancer pain: Part 2--guidance. *Pain Physician*, *15*(3 Suppl), S67-116.

- Manchikanti, L., Malla, Y., Wargo, B. W., Cash, K. A., Pampati, V., Damron, K. S., McManus, C. D., & Brandon, D. E. (2010). Protocol for accuracy of point of care (POC) or in-office urine drug testing (immunoassay) in chronic pain patients: a prospective analysis of immunoassay and liquid chromatography tandem mass spectometry (LC/MS/MS). *Pain Physician*, *13*(1), E1-e22. <u>https://www.painphysicianjournal.com/current/pdf?article=MTMwMg%3D%3D&journal=53</u>
- McClellan, J., & Stock, S. (2013). Practice Parameter for the Assessment and Treatment of Children and Adolescents With Schizophrenia. *Journal of the American Academy of Child & Adolescent Psychiatry*, 52(9), 976-990. <u>https://doi.org/10.1016/j.jaac.2013.02.008</u>
- McEvoy, J., Millet, R. A., Dretchen, K., Morris, A. A., Corwin, M. J., & Buckley, P. (2014). Quantitative levels of aripiprazole parent drug and metabolites in urine. *Psychopharmacology (Berl)*, 231(23), 4421-4428. <u>https://doi.org/10.1007/s00213-014-3781-1</u>
- Michna, E., Jamison, R. N., Pham, L. D., Ross, E. L., Janfaza, D., Nedeljkovic, S. S., Narang, S., Palombi, D., & Wasan, A. D. (2007). Urine toxicology screening among chronic pain patients on opioid therapy: frequency and predictability of abnormal findings. *Clin J Pain*, *23*(2), 173-179. https://doi.org/10.1097/AJP.0b013e31802b4f95
- Microgenics. (2015). CEDIA(r) Phencyclidine (PCP) Assay. Microgenics Corporation. <u>http://tools.thermofisher.com/content/sfs/manuals/10007400-CEDIA-Phencyclidine-PCP-Assay-EN.pdf</u>
- Microgenics. (2016). DRI(r) Amphetamines Assay. Microgenics Corporation. Retrieved 02/12/2019 from http://tools.thermofisher.com/content/sfs/manuals/0138-DRI-Amphetamines-Assay-EN.pdf
- Moeller, K. E., Kissack, J. C., Atayee, R. S., & Lee, K. C. (2017). Clinical Interpretation of Urine Drug Tests: What Clinicians Need to Know About Urine Drug Screens. *Mayo Clin Proc*, *92*(5), 774-796. <u>https://doi.org/10.1016/j.mayocp.2016.12.007</u>
- Nafziger, A. N., & Bertino, J. S., Jr. (2009). Utility and application of urine drug testing in chronic pain management with opioids. *Clin J Pain*, *25*(1), 73-79. <u>https://doi.org/10.1097/AJP.0b013e31817e13cc</u>
- National Center for Drug Abuse Statistics. (2022). Drug Abust Statistics <u>https://drugabusestatistics.org/</u>
- Nelson, L., & Odujebe, O. (2019, 1/11/2019). *Cocaine: Acute intoxication*. Retrieved 1/28/2021 from <u>https://www.uptodate.com/contents/cocaine-acute-</u> intoxication?search=drugs%20of%20abuse%20testing&topicRef=13846&source=see_link
- NICE. (2018, April 2018). *Epilepsies: diagnosis and management.* https://www.nice.org.uk/guidance/cg137/chapter/1-Guidance
- NICE. (2020). *Epilepsies: diagnosis and management*. <u>https://www.nice.org.uk/guidance/cg137/chapter/1-Guidance</u>
- Nuckols, T. K., Anderson, L., Popescu, I., Diamant, A. L., Doyle, B., Di Capua, P., & Chou, R. (2014). Opioid prescribing: a systematic review and critical appraisal of guidelines for chronic pain. *Ann Intern Med*, *160*(1), 38-47. <u>https://doi.org/10.7326/0003-4819-160-1-201401070-00732</u>
- OASAS. (2021). Guidance on Toxicology Use in OASAS Certified Programs. https://oasas.ny.gov/system/files/documents/2021/11/oasas-toxicology-guidance_0.pdf
- Ordean, A., Wong, S., & Graves, L. (2017). No. 349-Substance Use in Pregnancy. *J Obstet Gynaecol Can*, *39*(10), 922-937.e922. <u>https://doi.org/10.1016/j.jogc.2017.04.028</u>



Reimbursement Policy

- Owen, G. T., Burton, A. W., Schade, C. M., & Passik, S. (2012). Urine drug testing: current recommendations and best practices. *Pain Physician*, *15*(3 Suppl), Es119-133.
- Owusu Obeng, A., Hamadeh, I., & Smith, M. (2017). Review of Opioid Pharmacogenetics and Considerations for Pain Management. *Pharmacotherapy*, *37*(9), 1105-1121. <u>https://doi.org/10.1002/phar.1986</u>
- Palamar, J. J., Le, A., Guarino, H., & Mateu-Gelabert, P. (2019). A comparison of the utility of urine- and hair testing in detecting self-reported drug use among young adult opioid users. *Drug Alcohol Depend*, 200, 161-167. https://doi.org/10.1016/j.drugalcdep.2019.04.008
- Pesce, A., Krock, K., Ritz, D., Cua, A., Thomas, R., & Nickley, J. (2018). Observations on 6-MAM (6-Monoacetylmorphine) in Urine. *J Clin Toxicol*, *8*(393), 2161-0495.1000393.
- Pesce, A., West, C., Egan City, K., & Strickland, J. (2012). Interpretation of urine drug testing in pain patients. *Pain Med*, *13*(7), 868-885. <u>https://doi.org/10.1111/j.1526-4637.2012.01350.x</u>
- Phan, H. M., Yoshizuka, K., Murry, D. J., & Perry, P. J. (2012). Drug testing in the workplace. *Pharmacotherapy*, 32(7), 649-656. <u>https://doi.org/10.1002/j.1875-9114.2011.01089.x</u>
- Rengarajan, A., & Mullins, M. E. (2013). How often do false-positive phencyclidine urine screens occur with use of common medications? *Clin Toxicol (Phila)*, *51*(6), 493-496. <u>https://doi.org/10.3109/15563650.2013.801982</u>
- Rollins, D. E., Jennison, T. A., & Jones, G. (1990). Investigation of interference by nonsteroidal antiinflammatory drugs in urine tests for abused drugs. *Clin Chem*, *36*(4), 602-606.
- SAMHSA. (2007). Guidelines for the Accreditation of Opioid Treatment Programs <u>https://www.samhsa.gov/sites/default/files/programs_campaigns/medication_assisted/2007-otp-accreditation-guidelines.pdf</u>
- SAMHSA. (2015). FEDERAL GUIDELINES FOR OPIOID TREATMENT PROGRAMS. https://store.samhsa.gov/system/files/pep15-fedguideotp.pdf
- SAMHSA. (2017). Key Substance Use and Mental Health Indicators in the United States: Results from the 2016 National Survey on Drug Use and Health.
 - https://www.samhsa.gov/data/sites/default/files/NSDUH-FFR1-2016/NSDUH-FFR1-2016.pdf
- SAMHSA. (2020). Mandatory Guidelines for Federal Workplace Drug Testing Programs— Oral/Fluid <u>https://www.samhsa.gov/sites/default/files/programs_campaigns/division_workplace_program</u> <u>s/final-mg-oral-fluid.pdf</u>
- Smith, P. E., & McBride, A. (1999). Illicit drugs and seizures. *Seizure*, *8*(8), 441-443. <u>https://doi.org/10.1053/seiz.1999.0346</u>
- Snyder, M. L., Fantz, C. R., & Melanson, S. (2017). Immunoassay-Based Drug Tests Are Inadequately Sensitive for Medication Compliance Monitoring in Patients Treated for Chronic Pain. *Pain Physician*, 20(2s), Se1-se9.

https://www.painphysicianjournal.com/current/pdf?article=NDIwNw%3D%3D&journal=103

Starrels, J. L., Becker, W. C., Alford, D. P., Kapoor, A., Williams, A. R., & Turner, B. J. (2010). Systematic review: treatment agreements and urine drug testing to reduce opioid misuse in patients with chronic pain. Ann Intern Med, 152(11), 712-720. <u>https://doi.org/10.7326/0003-4819-152-11-201006010-00004</u>

Tennessee Department of Health. (2020). Tennessee chronic pain guidelines: clinical practice guidelines for outpatient management of chronic non-malignant pain; 3TR-Edition.

https://www.tn.gov/content/dam/tn/health/healthprofboards/pain-managementclinic/ChronicPainGuidelines.pdf



- Trescot, A. M., Datta, S., Lee, M., & Hansen, H. (2008). Opioid pharmacology. *Pain Physician*, 11(2 Suppl), S133-153.
- Vohra, V., Marraffa, J. M., Wojcik, S. M., & Eggleston, W. (2019). An assessment of urine THC immunoassay in healthy volunteers receiving an oral proton-pump inhibitor. *Clin Toxicol (Phila)*, 1-3. <u>https://doi.org/10.1080/15563650.2019.1662917</u>
- Vopat, M. L., Messamore, W. G., Trent, J. J., Schmanke, K. E., Zackula, R., Yang, S. Y., & Bhargava, T. (2020). Urine Screening for Opioid and Illicit Drugs in the Total Joint Arthroplasty Population. *Kans J Med*, *13*, 71-76.
- Weaver, M. F. (2015). Prescription Sedative Misuse and Abuse. *Yale J Biol Med*, *88*(3), 247-256. <u>https://www.ncbi.nlm.nih.gov/pmc/articles/PMC4553644/</u>
- WFSBP. (2015). World Federation of Societies of Biological Psychiatry (WFSBP) Guidelines for Biological Treatment of Schizophrenia Part 3: Update 2015 Management of special circumstances: Depression, Suicidality, substance use disorders and pregnancy and lactation http://www.wfsbp.org/fileadmin/user_upload/Treatment_Guidelines/Hasan_et_al_2015 .pdf
- WHO. (2016). mhGAP Intervention Guide. <u>https://apps.who.int/iris/bitstream/handle/10665/250239/9789241549790-</u> <u>eng.pdf?sequence=1</u>
- Wilfong, A. (2020, 12/1/2020). *Management of convulsive status epilepticus in children*. Wolters Kluwer. Retrieved 1/28/2021 from <u>https://www.uptodate.com/contents/management-of-convulsive-status-epilepticus-in-children?search=epilepsy</u>
- Wondfo. (2020). DRUG TESTS STRIP. http://wondfousa.com/test/strip/
- Wong, S., Ordean, A., & Kahan, M. (2011). Substance use in pregnancy. *J Obstet Gynaecol Can*, *33*(4), 367-384. <u>https://doi.org/10.1016/s1701-2163(16)34855-1</u>
- Xlar. (2002). THC One Step Marijuana Test Strip Package Insert. xlar.com/I/THC-STRIP-2.pdf

EFFECTIVE DATE 7/1/2023 – Adopted Avalon policy recommendation